The changing structure of American innovation: Some cautionary remarks for economic growth

Ashish Arora* Sharon Belenzon[†] Andrea Patacconi[‡] Jungkyu Suh[§]
May 22, 2019

Abstract

A defining feature of modern economic growth is the systematic application of science to advance technology. However, despite sustained progress in scientific knowledge, recent productivity growth in the U.S. has been disappointing. We review major changes in the American innovation ecosystem over the past century. The past three decades have been marked by a growing division of labor between universities focusing on research and large corporations focusing on development. Knowledge produced by universities is not often in a form that can be readily digested and turned into new goods and services. Small firms and university technology transfer offices cannot fully substitute for corporate research, which had integrated multiple disciplines at the scale required to solve significant technical problems. Therefore, whereas the division of innovative labor may have raised the volume of science by universities, it has also slowed, at least for a period of time, the transformation of that knowledge into novel products and processes.

^{*}Duke University, Fuqua School of Business and NBER

[†]Duke University, Fuqua School of Business and NBER

[‡]University of East Anglia

[§]Duke University, Fugua School of Business

1 Introduction

A defining feature of modern economic growth is the systematic application of science to advance technology. Many innovations that spurred economic growth in the twentieth century, including synthetic fibers, plastics, integrated circuits, and gene therapy, originated from advances in the natural sciences, engineering and medicine. Science, by producing "a potential for technology far greater than existed previously," clearly distinguishes modern economic growth from previous economic epochs (Kuznets, 1971).

However, despite sustained increases in the quantity of scientific knowledge, productivity growth in most advanced economies has stagnated in recent decades in comparison to a "golden age" in the mid-twentieth century. Using data from the United States, Gordon (2016) shows that real GDP per hour (i.e., labor productivity) grew substantially in the middle of the twentieth century, from 1.79 percent per year between 1870 and 1920 to 2.82 percent per year between 1920 and 1970. However, in the most recent period (1970-2014), productivity grew by a modest 1.62 percent per year. Gordon concludes that productivity rose between 1920 and 1970 largely because of significant technological progress, but more recently technical advance has been much less potent in spurring growth. This slowdown is surprising given the sustained expansion of scientific input (measured in terms of research dollars spent) and output (measured by academic articles published) from American academia, as shown in figure 1.1

Gordon attributes the rapid pace of technological progress in 1920-1970 to the development and extension of earlier fundamental technologies, such as the internal combustion engine and electricity. This process, which was often accompanied by important advances in science and engineering, was largely carried out by researchers working in corporate labs, which, by the 1920s, had replaced individual entrepreneurs as the primary source of American invention. As Gordon (2016, p.571-2)

¹Indeed, Bloom et al. (2017) present evidence across a number of sectors showing that research productivity in the U.S. has declined since the 1970s. For instance, maintaining the exponential growth in semiconductor performance (otherwise known as "Moore's Law") in 2014 required around 18 times the number of researchers it used to take in 1971. While growth rates for yields per acre for corns, soybeans, cotton, and wheat have averaged around 1.5 percent, the number of researchers in the agriculture sector has grown by a factor between 3 (wheat) and 25 (soybeans), a research productivity decline of about 4 to 6 percent per year. In the life sciences, the number of researchers has been rising by 6 percent annually, while research productivity measured by the discovery of new molecular entities per number of researchers has been falling by 3.5 percent per year.

30,000 700,000 Number of S&E Publications 600,000 25,000 U.S. Research Expenditure in constant \$10M \$10M / No. of Doctorates 500,000 Doctorates Awarded in Science & Engineering 20,000 400,000 15,000 300,000 10,000 200,000 5,000 100,000 8661 9861 8861 1995 9661 6661 2000 2002 2006 1983 1985 6861 0661 1992 1993 1997 2003 2004 2007 1982 1984 1987 1991 1994 2001

Figure 1: U.S. Scientific Investment and Output (1980-2013)

Notes: Doctorates Awarded in S&E are calculated from the NSF's Survey of Earned Doctorates and excludes degrees in the Social sciences. Number of S&E Publications are from the Clarivate Web of Science and includes all scientific articles in the Science Citation Index - Expanded (SCI - EXPANDED) with a U.S. author from 1980 to 2015. U.S. Research Expenditure figures are calculated from the National Patterns of R&D Resources: 2014-15 Data update. NSF 17-311. tables and includes both basic and applied research expenditure. Figures are adjusted to 2016 dollars using GDP deflator from the World Bank National Accounts dataset.

writes:

"Much of the early development of the automobile culminating in the powerful Chevrolets and Buicks of 1940-41 was achieved at the GM corporate research labs. Similarly, much of the development of the electronic computer was carried out in the corporate laboratories of IBM, Bell Labs, and other large firms. The transistor, the fundamental building block of modern electronics and digital innovation, was invented by a team led by William Shockley at Bell Labs in late 1947. The corporate R&D division of IBM pioneered most of the advances of the mainframe computer era from 1950 to 1980. Improvements in consumer electric appliances occurred at large firms such as General Electric, General Motors and Whirlpool, while RCA led the early development of television."

By the 1980s, however, many corporations began to look to universities and small start-ups for ideas and new products.² Large corporations' reliance on externally sourced inventions grew, and many leading Western corporations began to withdraw from scientific research (Mowery, 2009;

²A good example is IBM, which on November 6, 1980 signed a contract with a then small firm, Microsoft, for the development of its operating systems. Microsoft itself developed its operating system (eventually named the IBM PC-DOS) building on the operating system of another small company, Seattle Computer Products.

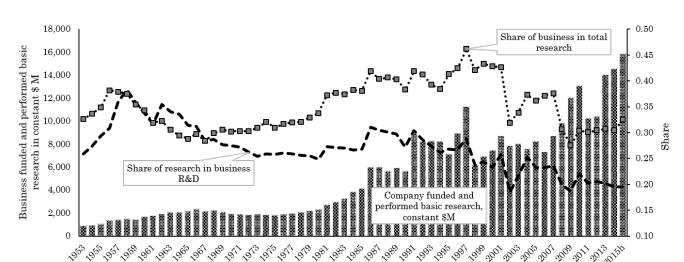


Figure 2: Business funded and performed research in the United States (1953-2015)

Notes: Data for this graph is sourced from the National Patterns of R&D Resources: 2014-15 Data update. NSF 17-311. from the National Science Foundation, National Center for Science and Engineering Statistics. 2017. Arlington, VA. Available at https://www.nsf.gov/statistics/2017/nsf17311/.

Arora et al., 2018). Some corporate labs were shut down and others spun-off as independent entities. Bell Labs had been separated from its parent company AT&T and placed under Lucent in 1996; Xerox PARC had also been spun off into a separate company in 2002. Others had been downsized: IBM under Louis Gerstner re-directed research toward more commercial applications in the mid-90s (Bhaskarabhatla and Hegde, 2014).³ A more recent example is DuPont's closing of its Central Research & Development Lab in 2016. Established in 1903, DuPont research rivaled that of top academic chemistry departments. In the 1960s, DuPont's central R&D unit published more articles in the *Journal of the American Chemical Society* than MIT and Caltech combined. However, in the 1990s, DuPont's attitude toward research changed and after a gradual decline in scientific publications, the company's management closed its Central Research and Development Lab in 2016.⁴

These examples are backed by systematic evidence. NSF data indicate that share of research (both basic and applied) in total business R&D in the U.S. fell from about 30 percent in 1985 to below 20 percent in 2015 (figure 2). The figure also shows that the absolute amount of research in industry, after increasing over the 1980s, barely grew over the 20 year period between 1990 to 2010. Other data show the same decline. Utilizing data on scientific publications, Arora et al. (2018) show

³According to personal communications with Ralph Gomory (former research director and Senior Vice President for Science & Technology at IBM), IBM even downplayed to investors the discovery of the scanning tunneling microscope (which earned Gerd Binnig and Heinrich Rohrer of the IBM Zurich Research Laboratory the Nobel prize in physics in 1986), for fear of a drop in share price.

⁴https://cen.acs.org/articles/94/i1/DuPont-Shutting-Central-Research.html

that the number of publications per firm fell at a rate of 20 percent per decade from 1980 to 2006 for R&D performing American listed firms. The authors also find that the drop is even more dramatic for established firms in high quality journals. For articles within the top quartile of Journal Impact Factor scores, the magnitude of the drop increases to over 30 percent. Large firms' withdrawal from science can also be gleaned from the list of R&D 100 awards winners. Fortune 500 firms won 41 percent of the awards in 1971, but only 6 percent in 2006 (Block and Keller, 2009). Over the same period, total industry R&D and patenting grew steadily, as did university performed research (see figure 6 below). This evidence points to the emergence of a new division of innovative labor, with universities focusing on research, large firms focusing on development and commercialization, and spinoffs, startups, and university technology licensing offices responsible for connecting the two.

In this chapter, we suggest that this division of innovative labor has not, perhaps, lived up to its promise. The translation of scientific knowledge generated in universities to productivity enhancing technical progress has proved to be more difficult to accomplish in practice than expected. Spinoffs, startups, and university licensing offices have not fully filled the gap left by the decline of the corporate lab. Corporate research has a number of characteristics that make it very valuable for science-based innovation and growth. Large corporations have access to significant resources, can more easily integrate multiple knowledge streams, and direct their research toward solving specific practical problems, which makes it more likely for them to produce commercial applications. University research has tended to be curiosity-driven rather than mission-focused. It has favored insight rather than solutions to specific problems, and partly as a consequence, university research has required additional integration and transformation to become economically useful. This is not to deny the important contributions that universities and small firms make to American innovation. Rather, our point is that large corporate labs may have distinct capabilities which have proved to be difficult to replace.

Large corporate labs, however, are unlikely to regain the importance they once enjoyed. Research in corporations is difficult to manage profitably. Research projects have long horizons and few intermediate milestones that are meaningful to non-experts. As a result, research inside companies can only survive if insulated from the short-term performance requirements of business divisions. However, insulating research from business also has perils. Managers, haunted by the spectre of

Xerox PARC and DuPont's "Purity Hall", fear creating research organizations disconnected from the main business of the company. Walking this tightrope has been extremely difficult. Greater product market competition, shorter technology life cycles, and more demanding investors have added to this challenge. Companies have increasingly concluded that they can do better by sourcing knowledge from outside, rather than betting on making game-changing discoveries in-house.

The way forward, therefore, probably involves improving the efficiency of the existing division of innovative labor because science remains a vital input into invention. Arora et al. (2018) find that the decline of scientific research in corporate R&D after 1980 was mirrored by a drop in the implied value of scientific capability, as measured by stock market valuation and acquisition price. As they also stress, however, whereas the private value of investing in scientific research in-house declined, there is no evidence that the social value of science declined. Patents continue to build upon scientific knowledge (as measured by citations) and, if anything, the relevant science is more likely to be new rather than old science. In other words, not only is science relevant for invention, but advances in science continue to be useful. This is especially true of corporate research. Where company research is significantly advantageous, due to complements such as specialized equipment or proprietary data, companies will continue to invest in research, especially if they can appropriate enough of the benefits by restricting spillovers to rivals.⁵

The remainder of this chapter is organized as follows. Sections 2 and 3 describe the rise of the U.S. scientific-industrial complex. Section 4 explains how this ecosystem has changed in recent times. Interestingly, this rise and fall of the large corporate lab matches quite well the rise and fall of American productivity. Section 5, therefore, explores the idea that corporate labs may be an important engine of economic growth, even when research produced by universities is at a record high. Section 6 briefly discusses some effects of public policy on the American innovation ecosystem, and Section 7 concludes.

⁵Arora et al. (2017) show that companies remain engaged in research when they can use the research in internal inventions, and can restrict spillovers to product-market rivals.

2 The old innovation ecosystem: 1850-1940

Our discussion builds on accounts by Mowery (2009), Mowery and Rosenberg (1998), and others. These authors note that, while in the late nineteenth and early twentieth centuries independent inventors were the primary source of American inventions, the locus of innovation shifted during the interwar years from such inventors and small firms to large corporations and their labs. After World War II, corporate labs reached their zenith, with corporate scientists winning a number of Nobel prizes. By the 1980s, however, small firms (often founded by university scientists) regained their advantage, because the postwar period also saw the rise of the research university. Universities went from merely the producers of human capital to becoming the dominant producers of scientific knowledge.

2.1 The age of independent inventors and the market for technology: 1850-1900

Up until the late nineteenth century, American academia was considered backward. The main application of scientific knowledge was in agriculture, and the pursuit of more abstract natural phenomena were limited. For instance, the American Academy of Arts and Sciences had stated in 1780 that it was devoted to "improvements in agriculture, arts, manufactures, and commerce" (Reich, 1985, p.14). Even the Smithsonian Institutions did not pursue or support basic scientific research during this era (Shils, 1979, p.22). The Land Grant Institutions established after the Morril Act of 1862 were intended to pursue research in "agriculture and [the] mechanic arts," which did not include physics or chemistry. By 1897, a mere 56 PhDs had been earned by Americans in mathematics, 73 in physics, and 101 in chemistry. Full-time research jobs were rare and U.S.-based authors had seldom published in major international journals, with only 39 papers in mathematics, 154 in physics, and 134 in chemistry (Kevles, 1979, p.170). Naturally, American inventions in this period relied upon individual creativity, mostly in mechanical design. Lamoreaux and Sokoloff (1999) show that in the 1840s and 1850s, patents were mostly held by individuals such as Charles Goodyear (vulcanized rubber patent (1844)) and Henry Bessemer (Bessemer process patent (1855)). Research consulting

activities were contracted by the petroleum and telegraph sectors. Standard Oil employed Herman Frasch to lower the sulfur content of its newly opened Ohio fields in the 1880s, and Western Union employed Thomas Edison for various technical solutions in the 1870s (Birr, 1979). By the turn of the century, as the inventive process itself became more science-based, firms began to invest more directly in science. Even so, independent inventors remained an important source of inventions in the first half of the twentieth century.

Independent inventors were supported by an active market for technology. By the 1870s, technology transactions were common, particularly in the northeastern part of the United States. Lamoreaux and Sokoloff (1999) estimate that ratio between patents assigned in 1870 to patents granted in 1870 was 0.83. In 1890 and 1911, the ratio was somewhat lower, at 0.71.6 On the other hand, if one examines patents assigned at issue, the share grew from 18.4 percent to 31.1 percent, with an increasing share of assignments going to companies. In other words, a growing share of inventions were being commercialized by selling the patents, especially to existing producers. Simply put, there was an active market for technology in the latter half of the nineteenth century.

The number of individuals specializing in inventions grew as well, consistent with Adam Smith's dictum that specialization is limited by the extent of the market. The share of occasional inventors (who filed one or two patents over their lifetime) from all inventors fell from over 70 percent in 1830 to less than 35 percent in 1870. In 1870, specialized inventors, who filed ten or more patents over their lifetime, accounted for 5 percent of all patents. By 1911, their share, of a much larger patent pool, had grown to 25 percent. These specialists were also more likely to assign their patents to others, consistent with the view that a growing market for technology and greater specialization in invention went hand in hand during this time.

Corporate engagement in research began modestly. The leading American firms of the 1870s and 1880s largely relied on external inventions; the railroad companies did not invent steam engines or breaking systems, nor did Western Union invent telegraphy. Instead, Railroads and other large firms relied upon acquiring inventions from inventors. In many instances, these inventors worked for the railroad but were not hired to invent (Usselman, 1999). These leading firms did, however, establish their own industrial labs to evaluate the quality of these external inventions and other

⁶In absolute terms, the number of patents assigned more than doubled over this period, but the number of patents granted grew even faster.

inputs, to perform materials testing and quality control, and to trouble-shoot production. The patent department of the American Bell Telephone, a high tech enterprise of its day, was responsible for evaluating ideas submitted to it for patenting. Much of its efforts were spent on evaluating external inventions, even though the company acquired only a small fraction of such inventions. Only in 1907 the emphasis shifted to internal R&D, with the appointment of Theodore Vail as president.

Corporate attitude towards the organization of science in for-profit corporations was well expressed in 1885 by T. D. Lockwood, head of American Bell Telephone Company's patent department: "I am fully convinced that it has never, is not now, and never will pay commercially, to keep an establishment of professional inventors, or of men whose chief business it is to invent" (Lamoreaux and Sokoloff, 1999). Wise (1985) argues that Westinghouse and Edison Electric followed similar strategy during the late nineteenth century. In short, these leading companies were purchasing patents and consulting services from independent inventors, rather than developing their own R&D facilities.

2.2 The innovation ecosystem in transition: 1900-1940

2.2.1 The beginnings of corporate research

Several pushes and pulls propelled American corporations to create large R&D laboratories. First, there was the German precedent of industrial research in chemical firms that allowed for firms such as BASF, Bayer, and Agfa to thrive in organic synthetic dyes in a highly competitive international market (Reich, 1985, p.41). Second, the strategy of acquiring patents was becoming harder because of rising complexity of technologies. For example, DuPont had repeatedly failed in its attempt to use the Bevan, Cross and Topham patents from the United Kingdom to start a viscose rayon process in the United States in the 1910s. It lacked the internal technical and scientific capability to understand these patents and know-how to use them. Eventually, a joint-venture with Britain's Samuel Courtauld & Company (which had the know-how and manufacturing expertise) was necessary to start viscose rayon production in America (Hounshell, 1988). Third, American inventions were challenged by science-based competition across the Atlantic. GE's control over electric lighting in the 1890s, for instance, was solely based on the carbon-filament high-vacuum incandescent variety, first invented by Thomas Edison in 1879. German chemists such as Carl Welsbach and Walther Nernst (the 1920

Nobel Laureate in Chemistry) respectively invented incandescent mantels for gas lamps (a substitute product) and a glower which required no vacuum to operate and was 50 percent more efficient. Patent rights to the Nernst glower in turn were first sold to the German firm AEG for \$1 million and then sold to GE's rival, Westinghouse in 1894 (Wise, 1985). GE management took notice of this "pandora effect" of innovative activity that was difficult to circumscribe and control, and thereby approved electrochemist Charles Steinmetz's proposal to establish the GE Research Laboratory (GERL) in 1900. The payoffs were not long in the coming: William Coolidge (1906) would develop a method using tungsten instead of carbon filaments to increase bulb life, and Irving Langumir (1913) would invent the inert gas-filled lightbulb to reduce blackening, which became the industry standard.

The result was a sustained growth in corporate research. The chemical industry, perhaps the most scientifically grounded industry of the first half of the twentieth century, employed 1,102 scientists in corporate labs in 1921, and grew to 3,255 in 1933 and to 14,066 by the end of World War II (Mowery and Rosenberg, 1999). Later, the wartime experiences of being part of the National Research Council cemented the faith of managers that science could be effectively put to practical applications (Geiger, 2004). This process gained momentum as corporations grew larger and more keen to "routinize" innovation; that is, to originate and manage it instead of relying on an uncertain supply of external inventions (Maclaurin, 1953). Stronger antitrust enforcement also convinced managers that buying other firms would be a costlier way to grow than by introducing new products derived from in-house research. In the 1950s, firms such as AT&T, DuPont, IBM, and Kodak employed tens of thousands of scientists whose chief objective was to conduct research to support the companies' existing products and to develop products that would open up new markets.

It is important to emphasize that the science conducted even within the most university-like corporate labs was still aimed at some form of economic problem solving, and hence fell under the category of "mission-oriented" research. Steinmetz's application of complex exponentials to decompose sinusoidal signals, for instance, was motivated by the need to better understand impedance and control alternating currents (Kline, 1992). Of course, the mission-orientedness of industrial research does not detract from its scientific sophistication (Stokes, 2011). Indeed, even at the early stages of industrial research, Steinmetz earned himself the presidency of the American Institute of Electrical Engineers, while Langumir collected his Nobel prize in Chemistry in 1932 for work done at

GERL.⁷ The scientific quality of corporate research remained high even as quantity grew. Quality, as measured by forward citations by scientific peers, kept up with (and at times exceeded) research at top universities, as seen in figure 3.

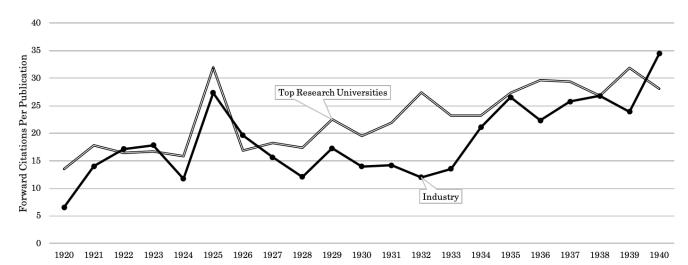


Figure 3: Scientific Citations per Publication, by Sector (1920-1940)

Notes: This graph plots the number of forward scientific citations per publications in Clarivate Web of Science, by the sector of the author's affiliations. "Top Research Universities" refer (in alphabetic order) to UC Berkeley, Brown, Bryn Mawr, Caltech, Chicago, Clark, Columbia, Cornell, Harvard, Hopkins, Illinois, Iowa, Lafayette, MIT, Michigan, Minnesota, Missouri, Nebraska, North Carolina, NYU, Penn, Princeton, Stanford, Wisconsin, and Yale. The "Corporate" sector includes parents and subsidiaries of 200 large industrial firms included in Kandel et al. (2018). We fuzzy-match these university and firm names to the address column of Web of Science publications and count the number of forward scientific citations these publications receive until 2016.

2.2.2 The rise of research universities

As shown in figure 4, universities in this era relied heavily on state and industry funding, rather than federal funding (Geiger, 2004; Bruce, 1987). According to the Biennial Survey of Education compiled by the Department of Education, the share of federal funding as a source of university revenue had hovered around 4-7 percent between 1909 and 1939. The share of state funding, on the other hand, was somewhere between 20-30 percent in the same period (Snyder, 1993). As a result, colleges developed specialties specific to industrial activity relevant to their location. The University of Oklahoma, for instance, pioneered innovations in petroleum engineering such as reflection seismology. The University of Akron and the University of Cincinnati respectively trained specialists that could be employed by the local rubber and tanning industry (Mowery and Rosenberg, 1991). Federal institutions paid very little attention to the pursuit of fundamental knowledge – most federal research was conducted

⁷Industry executives took a keen interest in the world of science as well. AT&T Bell Labs president Frank Jewett was instrumental in persuading Princeton physicist Karl Compton to take up his presidency at MIT, and later served as president of the National Academy of Sciences from 1939 to 1947.

3,500
2,500
2,500
2,500
1,000
1,000
1,000
1,000
1,000
1,000
1,000
1,000
1,000
1,000
1,000
1,000
1,000
1,000
1,000
1,000
1,000
1,000
1,000
1,000
1,000
1,000
1,000
1,000
1,000
1,000
1,000
1,000
1,000
1,000
1,000
1,000
1,000
1,000
1,000
1,000
1,000
1,000
1,000
1,000
1,000
1,000
1,000
1,000
1,000
1,000
1,000
1,000
1,000
1,000
1,000
1,000
1,000
1,000
1,000
1,000
1,000
1,000
1,000
1,000
1,000
1,000
1,000
1,000
1,000
1,000
1,000
1,000
1,000
1,000
1,000
1,000
1,000
1,000
1,000
1,000
1,000
1,000
1,000
1,000
1,000
1,000
1,000
1,000
1,000
1,000
1,000
1,000
1,000
1,000
1,000
1,000
1,000
1,000
1,000
1,000
1,000
1,000
1,000
1,000
1,000
1,000
1,000
1,000
1,000
1,000
1,000
1,000
1,000
1,000
1,000
1,000
1,000
1,000
1,000
1,000
1,000
1,000
1,000
1,000
1,000
1,000
1,000
1,000
1,000
1,000
1,000
1,000
1,000
1,000
1,000
1,000
1,000
1,000
1,000
1,000
1,000
1,000
1,000
1,000
1,000
1,000
1,000
1,000
1,000
1,000
1,000
1,000
1,000
1,000
1,000
1,000
1,000
1,000
1,000
1,000
1,000
1,000
1,000
1,000
1,000
1,000
1,000
1,000
1,000
1,000
1,000
1,000
1,000
1,000
1,000
1,000
1,000
1,000
1,000
1,000
1,000
1,000
1,000
1,000
1,000
1,000
1,000
1,000
1,000
1,000
1,000
1,000
1,000
1,000
1,000
1,000
1,000
1,000
1,000
1,000
1,000
1,000
1,000
1,000
1,000
1,000
1,000
1,000
1,000
1,000
1,000
1,000
1,000
1,000
1,000
1,000
1,000
1,000
1,000
1,000
1,000
1,000
1,000
1,000
1,000
1,000
1,000
1,000
1,000
1,000
1,000
1,000
1,000
1,000
1,000
1,000
1,000
1,000
1,000
1,000
1,000
1,000
1,000
1,000
1,000
1,000
1,000
1,000
1,000
1,000
1,000
1,000
1,000
1,000
1,000
1,000
1,000
1,000
1,000
1,000
1,000
1,000
1,000
1,000
1,000
1,000
1,000
1,000
1,000
1,000
1,000
1,000
1,000
1,000
1,000
1,000
1,000
1,000
1,000
1,000
1,000
1,000
1,000
1,000
1,000
1,000
1,000
1,000
1,000
1,000
1,000
1,000
1,000
1,000
1,000
1,000
1,000
1,000
1,000
1,000
1,000
1,000
1,000
1,000
1,000
1,000
1,000
1,000
1,000
1,000
1,000
1,000
1,000
1,000
1,000
1,000
1,000
1,000
1,000
1,000
1,000
1,000
1,000
1,000
1,000
1,000
1,000
1,000
1,000
1,000
1,000
1,000
1,000
1,000
1,000
1,000
1,000
1,000
1,000
1,000
1,000

Figure 4: Sources of University Revenue in the United States (1889-1954)

Notes: This graph plots the sources of revenue for the institutions of higher education in the United States. Data is sourced from Snyder (1993), Table 33 and is based on the U.S. Department of Education's Annual Report of the Commissioner; Biennial Survey of Education in the United States. The figure for federal funding sources in 1919-20 is included under state government funding for those years.

through agencies with clear short-term objectives such as the Coastal, Geological Surveys and the Permanent Commission of the Navy Department (Shils, 1979). These form the origins of the mission-oriented tradition in U.S. universities.

The alternative view of the university as a fundamental research institution driven by intellectual curiosity had been pioneered by Alexander von Humboldt, who founded Humboldt University of Berlin in 1809 (Atkinson and Blanpied, 2008). American returnees from these German universities such as Evan Pugh and Samuel Johnson advocated for fundamental research at universities (Shils, 1979). The subsequent establishment of research universities such as Johns Hopkins (1876), Clark (1887) and the University of Chicago (1892) made possible the recruitment of prominent mathematicians such as James Sylvester, who founded the American Journal of Mathematics in 1878, and chemists, such as Ira Remsen, who founded the American Chemical Journal in 1879 (Kevles, 1979). These early successes spurred established schools to follow suit, with Harvard opening the Jefferson Physical Laboratory in 1884. German-trained physicists and chemists such as Henry Rowland (at Berlin under Hermann von Helmholtz) and Arthur Noyes (at Leipzig under Wilhelm Ostwald) took up prominent positions at Johns Hopkins and MIT respectively, and diffused the norm of curiosity-

driven science (Reich, 1985). Rowland, for instance, authored the *Plea for Pure Science* in 1883 for the AAAS address that year, in which he demanded "what must be done to create a science of physics in this country, rather than to call telegraphs, electric lights, and such conveniences by the name of science?" (Rowland, 1883). In the view of Rowland and other like-minded scientists, applied science "drives out" basic, making it imperative for universities to defend the latter type (Bush, 1945). Federal reforms such as the Hatch Act of 1887 and the Adams Act of 1907 allowed federal funds to reach original research that was not immediately applied.

Between 1870 and 1893, 39 articles by Americans had appeared in mathematics publications, 144 in physics publications, and 134 in chemistry publications. Between 1894 and 1915, those numbers rose to 372, 303, and 403, respectively. There is evidence of an increase in quality as well as quantity. Over the same period, the number of papers by American scientists published in prestigious foreign journals such as *Nature* and *Comptes Rendus* (the proceedings of the French Academy) doubled for physics and chemistry and jumped almost eightfold for mathematics (from 39 to 303). The total number of doctorates in these three disciplines also increased from 230 to 820. Perhaps most tellingly, the number of doctoral students in the sciences studying abroad decreased from 189 to 90 (chemistry saw the steepest decline, from 116 to 32). These patterns are consistent with American science catching up to European standards.

As research universities entered the interwar period, the twin norms of mission-orientation and discipline-orientation became a source of increasing tension within, and a demarcator between, these institutions. On the one hand, universities were receiving industrial contracts for research that were focused on specific problems. For instance, the National Rock and Slag Wool Association financed building insulation studies from the University of Minnesota. MIT's electrical engineering department maintained close ties with AT&T from 1902, which supported departmental research and teaching. At MIT, the Research Laboratory of Applied Chemistry (RLAC) led by William Walker aggressively pursued industrial contracts. An endowment fund drive that began at the Institute in 1919 resulted in the "Technology Plan," which would secure corporate financing in exchange for tailor-made conferences and access to alumni files for recruitment.⁸

Another incentive for university faculty to collaborate with industry was that many of the ex-

⁸Sponsored industrial research at MIT exceeded \$100k in 1920-21 and rose to over \$270k by 1930 (Geiger, 1986, p.179)

citing research areas required expensive equipment (vacuum tubes, catalysts) often more abundantly found in industrial laboratories. For instance, as the demand from the electrical industry drove MIT to offer its first degree in electrical engineering in 1882 (Reich, 1985, p.24), some of the best academic researchers at the time, such as MIT's Willis Whitney and William Coolidge, went to General Electric to continue their research. William Carothers, the inventor of nylon, was drawn away from his position at Harvard to DuPont, which could offer him more time for research and greater experimental resources. Synthesizing complex polymers required expensive instruments, such as the molecular still which eliminates excess water in chemical reactions, which were critical to the synthesis of large polymers such as nylon. Large companies also helped found many scientific associations; for example, the *Optical Society of America* was founded in 1916 by a group at Eastman Kodak while the *Acoustical Society of America* was founded in 1928 at Bell Labs (Weart, 1979, p.321).

Research universities in this era therefore seem to have become not only more able, but also more willing to provide inputs to corporate inventions. Indeed, the employment characteristics of American Physical Society members in figure 5 shows that compared to 1905, the share of physicists working in industry and government had increased to around 10 percent in the 1930s. National Research Council data on scientific employment figures show a similar growth over a slightly later period: Scientists and engineers employed in manufacturing industries grew more than sixteen-fold, from 2,775 to 45,941 between 1921 and 1946 (Mowery and Rosenberg, 1999, p.22).

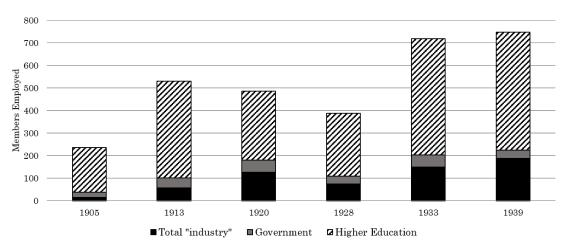


Figure 5: Employment of American Physical Society Members

Notes: This figure is based on data on the employment affiliations of members of the American Physics Society from Weart (1979), and plots the annual employment share of each destination sector.

However, this pattern of willing university research for industry faced a backlash from within.

Chemist G.N. Lewis left MIT for Berkeley citing "industrial intrusions into university research" as a reason. Arthur Noyes (former acting president of MIT and NRC member) also departed from MIT for Caltech after a dispute with Walker about industrial research. MIT's replacement of Richard MacLaurin with physicist Karl Compton from Princeton, and the subsequent shutdown of individual industrial research programs, shows universities defending their institutional logic as builders of scientific disciplines. The operation of the newly founded California Institute of Technology epitomizes this "correction." Advocacy by scientists such as George Hale led Caltech to shun direct consultancies with firms, and to only accept "fluid" grants from foundations and firms that could be used for general research. A stark demonstration of universities' willingness to avoid mission-oriented research tasks comes from the closure of flagship government laboratories after World War II. For instance, Harvard informed the Navy in 1944 that it did not wish to house an underwater sound lab. Chicago similarly wished to withdraw from managing the Metallurgical Lab, which designed an experimental reactor for plutonium production (Geiger, 1986, p.32). It was largely due to lobbying efforts by lab management and funding by federal agencies that Caltech's Jet Propulsion Laboratory or Applied Physics Lab were able to persist.

3 The postwar period: 1950-1980

3.1 Growing federal support for university research

The evolution of American research universities since the mid-nineteenth century shows a pendulum swing between mission-oriented and discipline-building research goals. While the beginnings of research universities had been to serve practical purposes, the infusion of German-trained expatriates imbued a new goal of pursuing science for its own sake in these institutions. The postwar federal research expansion enabled universities to free themselves of the need for industry support. By the 1960s, faculty at top research universities were largely pursuing agendas of their own without having to coordinate their efforts with industry.

The war years saw large increases in Federal R&D expenditures rising from \$83.2 million in 1940 to a peak of \$1,313.6 million in 1945 (Mowery and Rosenberg, 1999, p.28). Figure 4 also shows

that beginning from 1940, the university sector has been an important beneficiary of this spending increase. Synthetic rubber, mass-produced penicillin, radar, and the atomic bomb demonstrated to policy makers the possible returns that federal investment in science could yield. Universities functioned as hosts of such research efforts. For example, before being moved to Los Alamos, the principal scientific work for the Manhattan project was conducted by academics such as Ernest Lawrence and Robert Oppenheimer at Berkeley, Harold Urey at Columbia, and A.H. Compton at Chicago Metallurgical lab. Cyclotron experiments were run at Minnesota, Wisconsin, Harvard, and Cornell. The Radiation Lab, which studied improvements in radar technology vital to the Allied war effort in the Battle of Britain, had been located at MIT (Geiger, 1993, p.27-9).

The onset of the Cold War and the "Sputnik Shock" gave further justification for federal academic support. Starting with the founding of the Atomic Energy Commission (which largely inherited the infrastructure for the Manhattan Project), wartime projects were re-organized under mission-agencies such as the ONR, NIH and NASA, while the National Science Foundation was established by 1950 to oversee and coordinate these efforts. As a result, federal research dollars for the university sector grew from an estimated level of \$420 million (1982 dollars) in 1935-1936 to more than \$2 billion (1982 dollars) in 1960 and \$8.5 billion in 1985. Between 1960 and 1985, the share of university research of GNP grew almost twofold from 0.13 to 0.25 (Mowery and Rosenberg, 1993, p.47). This injection of federal support implied that research universities did not need to rely as much on industrial funding. Moreover, much of the investments by the federal government during the postwar years — even those funded by mission-oriented agencies such as the Department of Defense or the Department of Energy — were aimed at building up stocks of human capital and provided support for faculty-originated research. Thus, federal research support steadily distanced universities from the specific innovation needs of industry.

3.2 The golden age of the corporate lab

This extensive investment in science enabled firms to exchange personnel and ideas with the university sector in the postwar era. Corporate labs, which had been growing substantially during the 1920-1940 period, grew even further after World War II. For instance, at its peak in the late 1960s, AT&T's Bell Labs employed 15,000 people, of whom about 1,200 had PhDs (Gertner, 2013). Four-

teen Bell Labs alumni were awarded the Nobel Prize, and five were recipients of the Turing Award. DuPont also dramatically expanded its research program in the late 1940s, following the discovery and successful development of neoprene and nylon in the 1930s and investigations by the Justice Department's Antitrust Division in the 1940s (Hounshell, 1988). DuPont's early successes at innovating cemented the view within the company that research, particularly of the fundamental type, was key to profitability and growth. Antitrust pressures convinced management to invest in internal research, rather than relying on technology markets. By the early 1980s, DuPont employed about 6,000 people in its labs, with a research and development budget exceeding a billion dollars supported by sales of about \$30 billion. This constituted a ten thousand-fold growth in research expenditures and a thousand-fold growth in sales since the early 1900s (Hounshell and Smith, 1988, p.9).

Although experimentation and trial-and-error remained key elements of the innovation process, one fundamental change over this time period was the enhanced role of scientific knowledge in guiding new product development. Arguably nowhere was this change more evident than in the pharmaceutical industry. From the late nineteenth century, drug discovery had relied on large-scale, "random" screening of chemical compounds, followed by attempts to improve the molecule and then to test the potential drug candidate for safety and efficacy. However, in the 1960s and 1970s, advances in basic knowledge, instrumentation and computational capability had made it increasingly valuable for pharmaceutical firms to invest in the fundamental understanding of drugs (Arora and Gambardella, 1994; Gambardella, 1995). By isolating and understanding the structure of crucial enzymes, for instance, researchers could greatly increase the chances of discovering a chemical agent that would stop a sequence involved in a disease process.

The development of Lovastatin, a breakthrough statin medication used to treat high blood cholesterol and reduce the risk of cardiovascular disease, illustrates how this more science-based approach to drug discovery was adopted at Merck Research Laboratories (MRL) in the 1970s (Vagelos and Galambos, 2004). Researchers at various laboratories had identified an enzyme, HMG-CoA reductase, controlling the slowest reaction in the cholesterol synthetic sequence. This rate-limiting enzyme was a natural target for inhibition because it controlled the rate of the entire sequence. Through random screening, MRL researchers had also identified a product candidate, halofenate, that lowered blood cholesterol and had advanced it to clinical testing in patients. Many researchers

at MRL were optimistic about halofenate, but Roy Vagelos, the newly hired MRL president, did not share their optimism. First, this product candidate did not seem to inhibit any of the specific enzymes involved in the cholesterol synthesis. Second, clinical trials had showed that, besides lowering cholesterol, halofenate also had several poorly understood side effects. Vagelos, therefore, decided to prioritize the work of a group of scientists recently hired from Washington University who were targeting the HMG-CoA reductase enzyme. In 1978, the team discovered that aspergillus terreus, a common soil microorganism, was producing something that was active against the target enzyme. In 1979 Lovastatin was patented and in 1987 was approved for medical use under the brand name Mevacor. In 1986 and 1987 alone, thanks to this more efficient approach to drug discovery, Merck launched seven major new drugs. The gains from these science-based drug discovery methods also translated to improvements in Merck's bottom line — between 1960 and 1989, annual sales increased thirty-fold from \$218 million to \$6.6 billion.

Science-based innovation required corporations to hire larger numbers of scientists, and universities provided the necessary human capital. The first substantial influx of scientists took place during the 1930s and 1940s, as pharmaceutical firms grew in size and technical sophistication (Mahoney, 1959). Furman and MacGarvie (2009) provide evidence that, from 1927 to 1946, research-oriented pharmaceutical firms actively hired from local scientific doctoral programs. Lee (2003) documents very large differences in innovative outputs between the firms that invested in R&D after 1940 and those that did not. Moreover, these differences persisted in the succeeding period between 1940 and 1960.

Even in this "golden age," interactions between corporate labs and other components of the innovation ecosystem – government agencies, universities and startups – remained strong. The history of Xerox's Palo Alto Research Center (PARC) provides an illustration of the importance of these interactions (Rao and Scaruffi, 2013). Xerox PARC was arguably the most innovative corporate research lab in the 1970s, pioneering modern office technology. PARC researchers created the first personal computer with a graphical user interface, the laser printer, and Ethernet networking technology. However, many elements of PARCs innovations came from outside, most notably the ARPA-funded Augmentation Research Center (ARC) at the Stanford Research Institute (SRI). The ARC had developed bit-mapped screens, the mouse, hypertext, collaborative tools and precursors to

the graphical user interface in the mid-1960s, long before the private sector had. PARC, which hired many ARC researchers such as Robert Taylor, benefited greatly from the early absorption of these technologies (Hiltzik and others, 1999). Subsequently, however, PARCs innovations also spilled over to other organizations. The story of the twenty-four-year-old Steve Jobs visiting PARC in 1979 is well known. Jobs incorporated many key PARC innovations into the Apple Lisa and the Macintosh. Charles Simonyi, who had developed the first user-friendly word processor for PARC (the Bravo), also left PARC to take a job at Microsoft, where he oversaw the creation of Microsoft's Office suite of applications. With the benefit of hindsight, Xerox often failed at commercializing technology from PARC. The exception was when the inventions were closely related to its core business (e.g., the laser printer). In those cases, the firm was able to profit handsomely from PARC inventions. Such inventions, at least for a time, allowed the firm to recoup its investment in PARC, despite the errors and spillovers.

Another illustration of the interactions between elements of an innovation ecosystem is provided by the early development of laser technology. The main theoretical work leading up to the laser was co-authored by a university scientist (Columbia's Charles Townes) and a corporate researcher (Bell Lab's Arthur Schawlow) (Schawlow and Townes, 1958). The ammonium gas maser, invented by Charles Townes at Columbia's Radiation Lab in 1953, was part of a natural progression in academia toward higher frequencies, from radio to microwave to infrared and visible light. But the private sector also saw the potential in achieving stimulated photonic emission at the visible light range — AT&T and RCA, for instance, recognized that the information content of visible light was far richer than in the microwave range (Gertner, 2013; Hecht, 1992). Universities, on the other hand, were slower to follow up on the "maser paper" by Schawlow and Townes. Many university scientists such as Gordon Gould (who drafted the "laser memo" at Columbia) left academia to join firms such as Technical Research Group (TRG). With both significant defense and civilian funding available, lucrative positions were available at AT&T, Hughes Aircraft, TRG, IBM, and the American Optical Company. This personnel exchange manifested in active scientific publication activities by industry in this area. A bibliometric analysis of peer-reviewed scientific journals in Physics Abstracts for 1963 revealed that 71 percent of American-authored papers on lasers were written by industrial scientists (Bromberg, 1991, p.98). Complementary engineering skills such as semiconductor doping,

vacuum chamber construction, and crystal pulling involved a substantial amount of tacit knowledge. Therefore, firms with the structures for preserving and passing on such knowledge contributed to subsequent breakthroughs. For example, although the IBM group was a latecomer to laser development, their accumulation of knowledge and know-how over the years would yield the invention of dye lasers and semiconductor lasers in the 1960s, a crucial step in miniaturizing laser devices and used today in fiber optic datalinks (Guenther et al., 1991).

In summary, the innovation ecosystem that emerged after World War II saw a sustained growth of the research university sector, spurred by the infusion of federal funding. Throughout this period, corporate labs maintained high-caliber scientific personnel and made complementary investments in instrumentation and experimental equipment. This helped firms to readily absorb the newest scientific developments and accommodate university scientists in their labs. During this time, corporations were also, perhaps unfairly, often blamed for failing to exploit the many inventions created in their labs. As research universities continued to expand, corporations' ability to source inventions from outside also grew. These changes made it increasingly difficult for firms to justify large investments in internal research. A drastic transformation of the American innovation ecosystem ensued, beginning in the last quarter of the twentieth century.

4 The "new" innovation ecosystem: 1980-2016

The new innovation ecosystem is characterized by a deepening division of innovative labor between universities and corporations, with the former focusing on research and the latter dedicating their efforts to development. Freed from specific commercial objectives, individual scientists subdivided problems into sub-problems, with each sub-problem more amenable to scientific investigation. From an industry perspective, however, using the output of university research still required significant coordination and integration. The task of converting scientific insights into inventions that could be the basis of new products and processes became a specialized one. Universities were not well placed to "translate" research findings into executable solutions. Corporations – especially those which lacked internal labs familiar with mission-oriented research – also found it difficult. Thus, although specialization had its benefits, the separation between upstream research and downstream

4.1 Universities, the division of innovative labor and the market for technology

During the 1980-2016 period, the research university sector continued to grow at a sustained pace. Academic institutions spent \$61 billion on basic and applied research in 2015. Their share of total research in 1985 was 23.8 percent and rose to 33.6 percent in 2015 (Boroush, 2017). Universities participated in the division of innovative labor by producing scientific insights, as well by directly producing inventions to be developed. In support of such a division of labor, the U.S. Congress passed the National Cooperative Research Act in 1984, which reduced the risk of antitrust prosecution by the Department of Justice for firms engaging in R&D collaborations. Perhaps the most widely commented on reform of this era was the Bayh-Dole Patent and Trademark Amendments Act of 1980, which allowed the results of federally funded university research to be owned and exclusively licensed by universities. Since World War II, the federal government had been funding more than half of all research conducted in universities and owned the rights to the fruits of such research, totaling in 28,000 patents (Markel, 2013). However, only a few of these inventions actually made it into the market. One of the expected benefits of the Bayh-Dole Act was to facilitate the development of these underutilized resources by transferring property rights to the universities, which would then be able to independently license at the going market rate. Licensing, joint ventures, or spinoffs from university research were of course not new. As early as 1934, Arnold Beckman, a physical chemist at Caltech, spun off his pH meter invention into what would become National Technical Laboratories (now Beckman Coulter) – the nation's foremost scientific instrument manufacturer. What was new with this reform was that the uncertainty related to licensing federally funded research was now significantly reduced.

Universities responded by deepening their participation in invention. The share of universities in patenting activity increased from 1 percent of total patents in 1975 to 2.5 percent in 1990. The ratio of patents to R&D spending in universities almost doubled during this period, from 57 patents per \$ billion to 96 patents per \$ billion. Because the rest of the economy saw a decrease, from

(\$2016 Millions)
90,000
University and Non-Profit
80,000

Business

50,000 40,000

30,000 20,000 10,000

Figure 6: U.S. Applied & Basic Research Expenditure by Performing Sector (1980-2015)

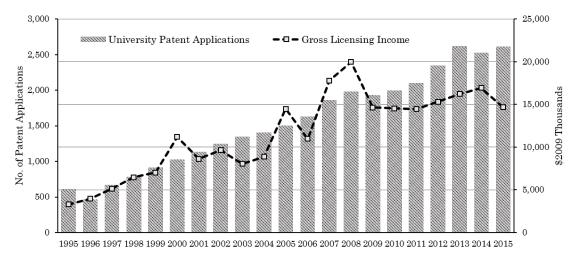
Notes: This figure plots the aggregated annual basic and applied research expenditure by performing sector from the NSF National Patterns of R&D Resources (2014-15) tables 3 and 4. Figures are adjusted to 2016 dollars using GDP deflator from the World Bank National Accounts dataset.

Federal Government

780 to 429 patents per \$ billion of R&D spending (Henderson et al., 1998), it is unlikely that this increase in patent intensity reflected changes in patent office practices or other reductions in the cost of patenting. Over a longer period of time the number of patents granted exhibits an even starker contrast: 380 patents were awarded in 1980, while 3,088 were awarded in 2009 (Markel, 2013). The increases in university patent applications and gross licensing income shown in figure 7 underlines this upward trend. The number of university patent applications quintupled between 1995 and 2015 from around 500 to over 2,500 per year, while licensing income tripled from around \$5 million to \$15 million in the same period. University scientists have found it increasingly attractive to start their own businesses, with high-powered incentives and fast decision-making that are difficult to replicate in large, established firms. Changes in the institutional and legal environments complemented these trends. Start-ups can now get financing from venture capitalists and from SBIR and other government programs (Lerner, 2000; Mazzucato, 2015). Indeed, many firms have been spun-off from non-profit research institutions bringing forth such innovations as the MRI, recombinant hepatitis B vaccine, atomic-force microscope and the Google pagerank algorithm.

Cultural changes in whether university research *should* be used in industry were also important in shaping university participation in markets for technology (MFT). In the 1960s and 1970s, university-industry collaborations were seen with suspicion. Geiger (1993) argues that the student protests of 1968 engendered a widespread antipathy toward "programmatic" or mission-oriented research.

Figure 7: Patent Applications and Gross Licensing Income by Universities (1995-2015)



Notes: This plot graphs university participation in technology markets using survey data from the Association of University Technology Managers (AUTM). The line graphs the number of patent applications filed by universities. The bars graph gross licensing income received by universities. Units are in thousands of 2009 dollars (deflated using GDP figures from Bureau of Economic Analysis, National Economic Accounts, Gross Domestic Product, http://www.bea.gov/national/)

National reports published during the 1970s urged universities to emphasize their teaching functions and contributions to society at large. Aversion toward commercial engagements with firms can be gleaned from disclosures of university-industry collaborations (or lack thereof). For instance, Monsanto's \$23 million, 12-year research deal with Harvard university in 1974 was kept private until press attention forced Monsanto to reveal the terms of the agreement. NIH investigations and hearings at the House Science and Technology Committee also followed similar deals between Hoechst and Massachusetts General Hospital's new genetics department (affiliated with Harvard University) in 1981.⁹

Gradually, however, appreciation for use-inspired research and industry collaborations was rediscovered, due to several factors. First, major government initiatives such as the "War on Cancer" (The National Cancer Act of 1971) indicated that key societal goals could be achieved through scientific research. To support practical applications of basic science, the NSF also created the program on Research Applied to National Needs (RANN). Second, stagnant growth in the 1970s, combined with competitive threats from West German and Japanese manufacturing firms, arguably enhanced the value of using research as an input to economic growth. For instance, state governments in Georgia and North Carolina looked to universities for regional economic development by inducing

⁹ https://www.thecrimson.com/article/1981/7/3/biotechnology-and-the-faustian-dilemma-pscientists/

co-location of research contracting firms. Later, other policies encouraged co-location of spin-offs based on technology developed in academia (Geiger, 2004).

4.2 The expansion of the market for technology and smaller firms

A key characteristic of the new innovation ecosystem is the emergence of small, specialized research organizations that trade *ex ante* (research and consulting projects) and *ex post* (patents, software licenses, chip designs) knowledge products. These smaller firms either directly commercialize their ideas by introducing new products to the market or indirectly by selling them on to larger firms with downstream capabilities, in sharp contrast to the earlier system, where large firms originated their own inventions.

While venture capital-backed startup firms had been around since the 1950s (for instance in the laser industry for defense contracts), their rise to prominence in the American innovation ecosystem occurred only after the emergence of the semiconductor and biotechnology industries. Mowery and Rosenberg (1998) emphasize that while large firms such as IBM and AT&T were responsible for devising more general purpose hardware such as the IBM 360 and the transistor, antitrust pressures from the Department of Justice (e.g. the 1956 settlement between the DOJ and AT&T) made it very difficult for them to enter downstream markets using those technologies. Aided by liberal licensing policies that resulted from this pressure, small firms such as Microsoft, Apple, Texas Instruments and Fairchild Semiconductors rapidly developed improved iterations of the original products (Malerba, 1985; Tilton, 1971). For instance, Flamm (1988) counts at least 80 computer startups in the mid-1950s that were catering for defense contracts and later consolidated and re-purposed for civilian use. The role of firms such as Genentech, which successfully commercialized a university invention into mass produced human insulin, was crucial in encouraging entry by private equity firms into the biotechnology sector, which lent capital to scientist inventors that specialized in monoclonal antibodies and DNA splicing (Pisano, 2006).

Intellectual property rights were significantly strengthened (Guellec and de La Potterie, 2007; Jaffe and Lerner, 2006). At the national level, the Federal Courts Improvement Act of 1982 established the U.S. Court of Appeals for the Federal Circuit, streamlining judgment on patent-related cases. Select sectors have also received added attention: the Semiconductor Chip Protection Act of

1984 for instance strengthened IP protection for chip designs. Also, while software was unanimously ruled by the Supreme Court as unpatentable in 1972, successive cases since then have reopened aspects of the Court's decision and allowed for hardware embodying software and software embodying industrial processes to be patented (Arora et al., 2004, p.61). Globally, the office of the U.S. Trade Representative has consistently pushed for stronger enforcement of intellectual property rights, and was integral in inserting the Agreement on Trade-Related Aspects of Intellectual Property Rights (TRIPS) agreement into the Uruguay Round of 1995.

Table 1: U.S. Distribution of technology licensing receipts by sector for 2002 & 2011 (in billions of dollars)

Sector	Licensing of IP	Technology Ro	oyalty and License Fee	e Income (2011)
	Protected as Industrial			
	Property (2002)	Total	Tech and Ind	Software
			Process	
Manufacturing	59.5	25.7	24.8	0.9
Wholesale, retail, transport	1	49.6	49.4	0.3
Information	1.9	27.7	2.1	25.6
Finance and Insurance	0.2	1.6	1.3	0.3
Professional and bus. services	3	4.5	2	2.5
Other industries	1	1.2	1.1	0.1
Total	66.6	111.2	81	30.2

Notes: This table shows the distribution of technology licensing receipts in the United States. The figures for 2002 are from Robbins (2009) Table 4.10. The figures for 2011 are from the Census Enterprise Statistics Program (ESP) 2011 Table 3: Royalty and License Fee Income from Rights to Use Intellectual Property (Detail). https://www.census.gov/econ/esp/historical.html

As a result, American corporations reported \$92 billion of income from licensing intellectual property in 2002, and the supporting IRS data show an annual growth of 11 percent from 1994 to 2004, which outpaced average GDP growth (3.42 %) in the same period (Robbins, 2009). The number of transferred patents as measured by reassignments between firms has also risen substantially from around 7,000 to over 12,000 cases per year between 1987 and 2014. Moreover, business models specializing in selling intellectual property without engaging in downstream manufacturing and sales have been validated by firms such as Exponent (chemicals), Genentech (biotech), and ARM (fabless semiconductor design). What is significant about the latter two firms is that unlike traditional

¹⁰Authors' calculations based on data from the USPTO Patent Assignment Dataset (Graham et al., 2018), replicating cleaning procedures in (Serrano, 2010) to identify patent reassignments that qualify as market transactions.

research consulting firms such as SRI, which carry out contract research on behalf of clients, they are able to provide technology products in a disembodied form (patents and chip design blueprints).

4.3 The decline of corporate research

Another transformation of the American innovation ecosystem was the decline of the large corporate lab. This decline was especially pronounced given the increase in the average size of America's leading corporations. For example, net turnover for GE and IBM in 1980 hovered around \$25 billion and \$26 billion respectively, and grew to \$100 billion and \$82 billion in 1998. In 1979, GE's corporate research laboratory employed 1,649 doctorate holders while IBM employed 1,300. The comparable figures in 1998 were 475 doctorate holders for GE and 1,200 doctorate holders for IBM (National Research Council, 1980; 1998). U.S. public firms whose sales grew by 100 percent or more between 1980 and 1990 published 20.6 fewer scientific articles per year. This contrast between sales growth and publications drop persisted into the next two decades: firms that doubled in sales between 1990 and 2000 published 12.0 fewer articles. Publications dropped by 13.3 for such fast growth firms between 2000 and 2010.¹¹

A prominent example of corporate withdrawal from science is given by DuPont. The firm closed its Central Research & Development Organization and merged it with its Engineering division in 2016. In the early and mid twentieth century, the DuPont Central Research & Development Organization was run on par with top academic chemistry departments. However, in the 1990s, DuPont's attitude toward research changed as the company started emphasizing business potentials of research projects. As a result, the number of first-authored journal articles fell from around 749 to 245 between the years 1994 and 2015, while the number of patents filed with the USPTO increased from around 1,600 in 1994 to close to 3,500 in 2012, reflecting a shift to downstream development activities. Following pressure from activist investor Nelson Peltz, on January 4, 2016, DuPont's Central Research lab ceased to operate as a research unit.

Aggregated data from the NSF show a similar pattern of corporate research decline, whereby the ratio of basic to applied research in corporate R&D declined from 50.7 percent in 1985 to 42.5 percent

¹¹Calculations based on authors' data on Compustat firms matched to Clarivate Web of Science and EPO Patstat. Details in Arora et al. (2017).

in 2015 (Boroush, 2017, Tables 3 and 4). Arora et al. (2018) disaggregate this trend further and find that, while a significant fraction of corporate publication decline can be attributed to entry by firms that publish very little, incumbents with established research programs also markedly decreased their research. The decline in publications is most evident in publications in high impact scientific journals. The implied *private* value of scientific capability (measured by stock market valuations or by the acquisition price in M&A deals) also declined. By contrast, patenting by large American firms increased, and the implied private value of patents, including the premium paid for patents in M&A, increased.

Publications Per Firm Publications Per Firm Patents Per Firm 1996 1997 1998

Figure 8: Scientific Publications and Patents by Compustat Firms (excluding life sciences)

Notes: The solid lines represent the average number of publications in Clarivate Web of Science matched to Compustat firms with over \$10 million of R&D Stock and in industry classes excluding the life sciences sector. The broken lines represent the same for patents (details on matching procedure in Arora et al. (2017)).

We use corporate publications data from 1980 to 2015 to explore these trends in more detail. Our sample consists of all R&D performing public firms headquartered in the U.S. and available in Compustat from 1980 to 2015. We match the names of these firms to the author addresses of scientific articles found in the Clarivate Web of Science's Science Citation Index files. We also match these firm names to the assignee names for U.S. utility patents available from EPO Patstat. Details on the matching process are available from Arora et al. (2017). The results in Arora et al. (2018) are summarized in figure 8, which graphs scientific publications and patents by Compustat firms with at least \$10 million of R&D stock. Consistent with their finding, publications by firms approximately

¹²We thank Lia Sheer and Honggi Lee for their excellent assistance on constructing the dataset.

halved from around 20 to 10 between 1980 and 2015. In contrast, patenting by firms increased from around 20 to over 70 patents per year in the same period. Among large U.S. public firms with over \$100 million in R&D stock, 183 out of 211 firms (86.7%) published at least one scientific article in 1980. This number dropped to 64.4 percent in 2015 (444 firms out of 689 published). The decline is more pronounced for the most research active firms: the ratio of firms that publish more than 10 articles per year dropped from 50.2 percent (106 out of 211 firms in 1980) to 25.4 percent (175 out of 689 firms in 2015). The average number of scientific publications per \$1 million of R&D spending also declined from 0.726 articles between 1980 and 1985 to 0.369 articles between 2010 and 2015. The decline also seems to be more pronounced for older firms. For instance, there were 124 firms out of 182 (68.1%) listed on the stock market on or before 1980 that published in 2015. This ratio rises to 76.7 percent (23 out of 30) for firms listed in 1995, and 74.3 percent (29 out of 39) for firms listed in 2000.

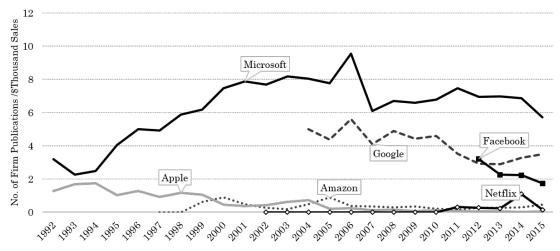


Figure 9: Scientific Publications per \$Thousand Sales for New IT Sector Firms

Notes: This plot graphs the normalized number of scientific publications by large U.S. firms in the IT sector. Scientific publications of Apple, Amazon, Facebook, Google, Microsoft, and Netflix found in Clarivate Web of Science are summed each year and divided by \$ thousand sales. Details on matching procedure in Arora et al. (2017)

Firms in the IT sector did not buck this trend toward declining corporate publications. Figure 9 shows publications per \$ thousand sale for Facebook, Amazon, Apple, Google, Microsoft, and Netflix. Firms in this group did publish more than other firms: in 2015, they published on average 148.9 articles, which is around 10 times the average for all firms in that year (15.2 articles). However, Google and Microsoft are the dominant contributors to journals, together publishing over 95 percent of all articles from these six firms. Moreover, except for Microsoft, publications normalized by sales

fell over time between 1992 and 2015.

Of the 396 public firms publishing at least one scientific article in 1980, 260 (65.7%) saw a drop in publications in 1990. Similarly, 326 out of 498 firms (65.5%) publishing at least one scientific article in 1990 saw a drop in 2000. The comparable figure for the 2000-2010 period is even higher: 620 out of 849 (73.0%) firms publishing in 2000 produced fewer publications in 2010. To investigate this trend further, Table 2 summarizes publication and patenting trends for the ten firms that published the most scientific articles in the 1980s, 1990s, and 2000s. We explore how the publishing and patenting behavior of these firms changed in the following decade. As expected, firms such as GE, Xerox, and AT&T exhibited some of the sharpest declines. Table 2's "Top publishers in 1980-99" section indicates that GE saw a drop of 219 articles between 1980s and 1990s (from 596 to 377), while articles by Xerox declined from 344 to 240. Also, IBM's publishing trend in the 1990s (a 1% decline) contrasts with a near doubling in patenting in the same period. This result is consistent with the evidence presented by Bhaskarabhatla and Hegde (2014), which shows that IBM's pro-patent policies introduced by James McGroddy in 1989 incentivized researchers to patent rather than publish research results.

Table 2 also shows several anomalies to this overall pattern that deserve mention. First, the absolute number of publications declined sharply (by 81%) at AT&T from the 1990s to the 2000s, consistent with the firm's restructuring efforts. However, AT&T's R&D budget fell even more drastically, from \$4,083 million in 1995 to \$640 million in 1996, since it had spun off Bell Labs to Lucent technologies. As a result, AT&T's papers normalized by R&D actually rose. Second, DuPont registered a slight increase in publications between the 1980s and 1990s. However, the growth is only by 9 articles per year and is promptly reversed in the following decade, where there is a drop of 370 articles, from 690 in the 1990s to 320 in the 2000s.

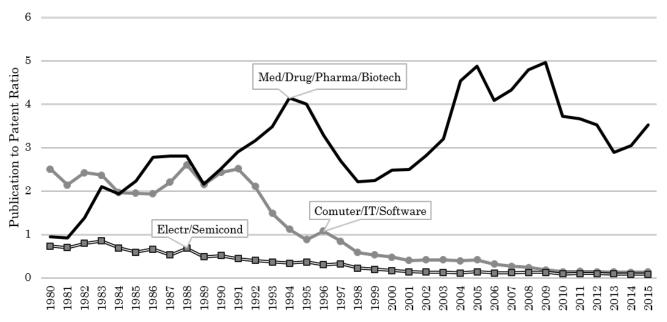
Third, firms in the life sciences such as Pharmacia, Lilly, Bristol Myers Squibb, Pfizer, and Amgen significantly increased publications. In the case of Pfizer and Amgen in the 2000s, this increase in publishing kept up with changes in R&D expenditures. One key feature of the pharmaceutical industry during this time period was the strong merger activity. However, comparisons with other sectors that also experienced strong merger activity suggests that the publishing behavior of firms in the life sciences was not simply an artifact of merger activity. Figure 10 plots the ratio between the number of scientific publications per firm and patents per firm by main industrial sector. The figure

Table 2: Changes in Publications and Patents by top 10 Publishers for each decade from 1980 to 2015

			Publicatic	Publications Per Year			Patents	Patents Per Year	
\mathbf{Rank}	Top 10 publishers in 1980-89	1980-1989	1990-1999	% Change	% Change (R&D Normalized)	1980-1989	1990-1999	% Change	% Change (R&D Normalized)
1 2	AT&T CORP INTL BUSINESS MA-	1,889	1,009	-47% -1%	-59%	371 537	422 1,494	14% 178%	-13% 96%
თ ·	DU PONT (E I) DE NEMOURS	009	069	$\frac{15\%}{2}$	-32%	348	481	38%	-19%
4 rc	GENERAL ELECTRIC CO EXXON MOBIL CORP	596 514	377 336	-37% -35%	-54% -30%	889 249	829 239	% % % % 7-	-32%
9	XEROX CORP	344	240	-30%	-55%	228	555	144%	29%
-	PHARMACIA & UPJOHN INC	334	468	40%	-58%	101	49	-52%	%98-
တတ	CBS CORP -OLD ROCKWELL AUTOMATION	274 272	99	-76% -53%	-62% -75%	400 165	$\frac{216}{117}$	-46% -29%	-15% -62%
10	LILLY (ELI) & CO	253	469	%98	-39%	88	137	54%	-49%
Rank	Top 10 publishers in 1990-1999	1990-1999	2000-2009	% Change	% Change (R&D Normalized)	1990-1999	2000-2009	% Change	% Change (R&D Normalized)
1	INTL BUSINESS MACHINES CORP	1,596	1,053	-34%	-43%	1,494	3,511	135%	104%
2	LUCENT TECHNOLOGIES INC	1,244	029	-46%	-7%	262	764	-4%	65%
က	AT&T CORP	1,009	192	-81%	53%	422	288	-32%	450%
4,	DU PONT (E I) DE NEMOURS	690	320	-54%	-42%	481	338	-30%	-13%
<i>و</i> و	BRISTOL-MYERS SQUIBB CO	552	615	11%	-55%	124	157	27%	-49%
o 1-	ELLET (ELLI) & CO PHARMACIA & UPJOHN INC	409 468	ol, merged with	0,47 A/N	-4470 N/A	13 <i>1</i>	91 merged with	0,755- A/N	0/8/2 A/X
			Pfizer (2003)				Pfizer (2003)		
∞	ABBOTT LABORATORIES	456	575	26%	-48%	134	101	-24%	<u>%69-</u>
9 10	PFIZER INC GENERAL ELECTRIC CO	$394 \\ 377$	1,489 534	$\frac{278\%}{42\%}$	-30% -22%	101 829	$235 \\ 1,143$	132% $38%$	-57% -24%
<u>-</u>	0000 0000	0000	7	5	5	0000	7.00	5	5
rallk	top to publishers in 2000-2009	2000-2000	20102-0102		$\langle R\&D \rangle$ Normalized)	7007-7008	20102-0102	% Citatige	(R&D Nor-malized)
П	PFIZER INC	1,489	2,006	35%	28%	235	145	-38%	-41%
2	INTL BUSINESS MACHINES CORP	1,053	948	-10%	-18%	3,511	6,733	92%	75%
က	LILLY (ELI) & CO	817	788	-3%	-34%	91	59	-36%	-56%
4	JOHNSON & JOHNSON	089	493	-28%	-48%	108	110	2%	-28%
ದ	LUCENT TECHNOLOGIES INC	670	merged with Alcatel (2006)	N/A	N/A	764	merged with Alcatel (2006)	N/A	m N/A
9	BRISTOL-MYERS SQUIBB CO	615	845	37%	-1%	157	169	2%	-22%
7-	ABBOTT LABORATORIES	575	489	-15%	-30%	101	377	272%	204%
∞	WYETH	548	merged with	N/A	N/A	123	merged with Pfizer (2009)	N/A	N/A
6	GENERAL ELECTRIC CO	534	299	25%	-27%	1,143	1,659	45%	-15%
10	AMGEN INC	528	826	26%	15%	99	97	47%	8%

Notes: This table describes annual patenting and publication activities of Compustat firms that are the top publishers for each decade from 1980 to 2015 (1980-1989, 1990-1999, 2000-2009, 2010-2015). We divide the total number of publications by number of years in every decade for U.S. headquartered firms in Compustat after matching them to the address information in each Web of Science article. After ranking the top 10 publishers each decade by publications per year (first column), we calculate the percentage change between the previous decade and the next decade (fourth column). We also divide the number publications each year by \$\pi\$ million R&D spending and average over each decade for each firm. The percentage differences between each decade in this measure is presented in the sixth column. The same is done for patents from the seventh to tenth columns.

Figure 10: RATIO OF PUBLICATIONS PER FIRM TO PATENTS PER FIRM, BY INDUSTRY



Notes: This graph plots the ratio of publications to patents per firm in three industrial sectors. The number of publications per firm is calculated by matching publications in Clarivate Web of Science to Compustat firms with over \$10 million of R&D Stock. The number of patents per firm is calculated by matching assignee names in EPO Patstat to the same firms (details on the matching process is available in Arora et al. (2017). Publication to Patent Ratio is calculated by dividing the number of publications per firm by the number of patents per firm.

shows that, in the life sciences, this ratio grew from close to one in the 1980s to between three and five in more recent years. By contrast, publications to patent ratios for both the computer/IT/software and electronics/semiconductor sectors more than halved over the same period.

Apart from the rise in average firm size, there are several other plausible reasons why the pharmaceutical and biotech sector bucked the trend toward declining scientific publications. First, the commercial applicability of upstream research, such as that conducted in universities or published in scientific journals, is much more apparent in the life sciences than in other manufacturing sectors. For example, in the mid-1990s, 58 percent of industrial R&D lab managers in the pharmaceutical sector reported that research conducted in academic or government labs suggested new project ideas, well above the manufacturing average of 32 percent (Cohen et al., 2002). Second, patents are generally viewed as more effective in protecting the sale and commercialization of knowledge in the drug industry than in other sectors. Relatedly, technology markets are very active in pharmaceuticals. As a result, returns to investments in research may be higher in the life sciences than in other sectors. In particular, large pharmaceutical companies may have to carry out some research in-house to be competent buyers of technology. Third, drugs require regulatory approval and scientific publications,

by demonstrating the efficacy of new products, can facilitate this process. Pharmaceutical products also require the cooperation of physicians who prescribe the products to patients. This implies that drug adoption also depends on convincing these intermediaries of their quality through, for instance, scientific publications (Azoulay, 2002; Hicks, 1995).

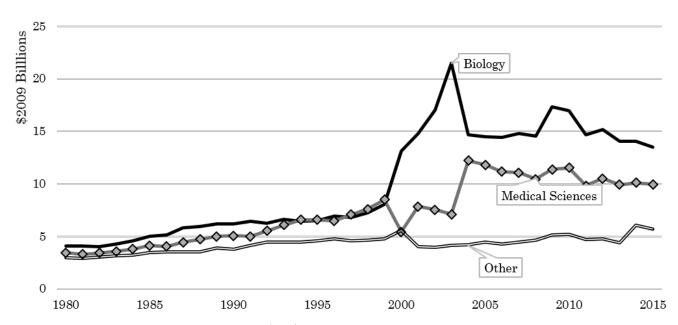


Figure 11: Federal Obligations by Selected Subfields, FY 1980-FY 2015

Notes: This graph replicates figure 4 on Merrill (2018) using data from the Federal Funds for Research and Development Data series, available from https://www.nsf.gov/statistics/srvyfedfunds/ Biology excludes environmental sciences. Other includes chemicals, computer sciences, materials engineering, metallurgy and electrical engineering.

Finally, there has been a general increase in federal funding for biomedical research through the NIH, from \$2.5 billion in 1980 to \$15 billion in 2001 and \$29 billion in 2015. Figure 11 shows that this steep increase in federal funding for life sciences has not been matched in other sectors such as chemistry, computer sciences, materials, and electrical engineering. This plausibly increased publication output by firms, not only those that made use of NIH funds, but also those that could freely access newly available public resources such as genome sequences to increase research productivity. However, this confluence of factors was unique to the life sciences, which may explain why this sector has stood out among other sectors.

In summary, the new innovation ecosystem exhibits a deepening division of labor between universities that specialize in basic research, small start-ups converting promising new findings into inventions, and larger, more established firms specializing in product development and commercialization (Arora and Gambardella, 1994). Indeed, in a survey of over 6,000 manufacturing- and

service-sector firms in the U.S., Arora et al. (2016) find that 49 percent of the innovating firms between 2007 and 2009 reported that their most important new product originated from an external source. In this view, smaller firms have a comparative advantage in generating inventions, whereas larger firms have an advantage in exploiting them. Large firms therefore invest in scientific capability not so much to generate knowledge as to be effective buyers of knowledge.

4.4 Why has corporate science declined?

The withdrawal from science by large corporations resulted from the confluence of several factors. As competition intensified and the interval between invention and commercialization narrowed, it became increasingly difficult for corporations to profit from their in-house research. Standard theory implies that firms reduce research when the knowledge spills out, particularly to rivals. This intuition is supported by the results in Arora et al. (2017) who further document that spillovers to rivals have greatly increased between 1980 and 2015. As former Bell Labs researcher Andrew Odlyzko (1995, p.4) notes:

"xerography was invented by Carlson in 1937, but it was only commercialized by Xerox in 1950. Furthermore, there was so little interest in this technology that during the few years surrounding commercialization, Xerox was able to invent and patent a whole range of related techniques, while there was hardly any activity by other institutions. This enabled Xerox to monopolize the benefits of the new technology for over two decades. [... By contrast,] when Bednorz and Mueller announced their discovery of high-temperature superconductivity at the IBM Zurich lab in 1987, it took only a few weeks for groups at University of Houston, University of Alabama, Bell Labs, and other places to make important further discoveries. Thus even if high-temperature superconductivity had developed into a commercially significant field, IBM would have had to share the financial benefits with others who held patents that would have been crucial to developments of products."

Another factor that may have reduced large firms' ability to profit from their in-house research was the

¹³Spillovers in this study are measured by citations to corporate publications received from patents filed by rivals.

trend toward narrower firm scope. Starting from the 1980s, Wall Street investors increasingly pushed large public firms to "stick to their knitting" and divest unrelated units. However, diversified firms may be precisely the ones best positioned to exploit the unpredictable outcomes of scientific research because, as Richard Nelson (1959, p.302) noted, "[a] broad technological base insures that, whatever direction the path of research may take, the results are likely to be of value to the sponsoring firm." Thus, as firms concentrated on their core markets, their incentives to invest in scientific research may have declined. Trade, outsourcing, and the offshoring of manufacturing may also have reduced the incentives to invest in research. For instance, moving manufacturing to locations far from where R&D takes place could reduce interactions between research and production, which may hinder innovation.

Large firms also started to invest less in internal research, not only because these investments became less valuable, but also because tapping into external sources of knowledge and invention became increasingly easy. Historically, many large labs were set up partly because antitrust pressures constrained large firms' ability to grow through mergers and acquisitions. In the 1930s, if a leading firm wanted to grow, it needed to develop new markets. With growth through mergers and acquisitions constrained by anti-trust pressures, and with little on offer from universities and independent inventors, it often had no choice but to invest in internal R&D. The more relaxed antitrust environment in the 1980s, however, changed this status quo. Growth through acquisitions became a more viable alternative to internal research, and hence the need to invest in internal research was reduced.

The growth of university research likely also contributed to the ease of external knowledge acquisition. Corporate labs historically operated in an environment where university research and start-up inventions were scarce. To generate a steady flow of high-quality inventions, large firms had to develop them in-house, typically by setting up a large lab. As discussed above, however, universities and small firms became over time more reliable sources of invention. As the volume of external research increased, corporate labs also found it difficult to keep up with the pace of technological progress.

The attractiveness of external technology markets relative to internal research also increased. Greater protection of intellectual property rights in the 1980s reduced the risk of expropriation in technology transactions. The diffusion of online platforms (e.g., Procter Gamble's Connect + Develop) and the growth of technology market intermediaries (e.g., yet2.com Marketplace, InnoCen-

tive) rendered contracting for innovation easier and less expensive, reducing frictions in technology markets. All these developments made technology markets more attractive, and internal research correspondingly less so.

5 The large corporate lab and the innovation ecosystem

We began this chapter by noting the rise and fall of American productivity growth in the twentieth century. We also noted that the rise and fall of American productivity growth largely coincided with the rise and fall of the large corporate lab.

In this section, we suggest that the large corporate lab may be an important (and often unappreciated) component of a healthy innovation ecosystem. While we do not deny that there might be gains from specialization when innovative labor is more finely subdivided, we also point out that there might be social costs associated with the demise of the large corporate lab. Although large corporations are withdrawing from internal research because it is no longer privately profitable, this change may not be positive for society.

5.1 Inventions originating from large corporate labs are different

There are several reasons why large corporate labs may develop inventions that are different from those produced by universities and startups.

5.1.1 Corporate labs work on general purpose technologies

Because corporate labs are typically owned by large integrated incumbents, they may have strong incentives to focus on systemic or architectural innovations. Consistent with this, Kapoor (2013) finds that, following vertical disintegration in the semiconductor industry, integrated incumbents reconfigured their activities more towards systemic innovations (which require extensive coordination and communication across different stages of production and actors) and less towards autonomous innovations (which require relatively little adjustment). Lecuona Torras (2017) also finds that large firms were more likely to leverage general purpose technologies to introduce architectural innovations in mobile telephony handsets. Anecdotal evidence support this behavior: Claude Shannon's work

on information theory, for instance, was supported by Bell Labs because AT&T stood to benefit the most from a more efficient communication network (Gertner, 2013). IBM supported milestones in nanoscience by developing the scanning electron microscope, and furthering investigations into electron localization, non-equilibrium superconductivity, and ballistic electron motions because it saw an opportunity to pre-empt the next revolutionary chip design in its industry (Gomory, 1985; Rosenberg, 1994, p.258). Finally, a recent surge in corporate publications in Machine Learning suggests that larger firms such as Google and Facebook that possess complementary assets (user data) for commercialization publish more of their research and software packages to the academic community, as they stand to benefit most from advances in the sector in general (Hartmann and Henkel, 2019).

5.1.2 Corporate labs solve practical problems

Research conducted in corporate labs is directed toward solving specific practical problems. This orientation toward specific missions can restrict researchers' freedom, but also reduces the risk of purely theoretical ruminations and hastens the translation of science to commercial applications. Moreover, unlike small firms that often scramble for survival, large labs can provide researchers with resources and some slack, which may lead to truly path-breaking research. Thus, corporate labs may integrate the best of both worlds. On the one hand, their research is connected to real problems, so that their results are likely to have important industrial applications. On the other hand, this connection is not so strong that the results lie towards the most applied end of the spectrum and have only limited scientific value. Andrew Odlyzko underlines the importance of commercial necessity at Bell:

"It was very important that Bell Labs had a connection to the market, and thereby to real problems. The fact that it wasn't a tight coupling is what enabled people to work on many long-term problems. But the coupling was there, and so the wild goose chases that are at the heart of really innovative research tended to be less wild, more carefully targeted and less subject to the inertia that is characteristic of university research." ¹⁴

 $^{^{14}} Letter$ to the Wall Street Journal, available at http://www.dtc.umn.edu/ odlyzko/misc/wsj-bell-labs-20120326. Accessed 18/02/2019

5.1.3 Corporate labs are multi-disciplinary and have more resources

Inventions by large corporate labs may differ from inventions by universities or start-ups because large firms have access to greater financial resources and can tackle multidisciplinary problems by integrating multiple knowledge streams and capabilities (Tether, 1998; Pisano, 2010). The transistor, for instance, would not have been possible without the blend of theoretical prowess and engineering skills available at Bell Labs. Attempts at solid state electronics had been made since the early 1940s by Purdue physical chemist Karl Lark-Horovitz, General Electric, and others. Only Bell Labs, however, had the interdisciplinary team of physicists, metallurgists and chemists necessary to solve the many theoretical and practical problems associated with developing the transistor.

Because MIT's Radiation Lab during World War II had selected AT&T's Western Electric to manufacture back-voltage rectifiers for radars, metallurgists at the firm had gained first-hand experience in purifying and doping semiconductors. Bell metallurgist Henry Theurer later developed the method of zone refining in 1951, which processed germanium crystals to impurity levels as low as one part in ten billion. It was also at Bell that Gordon Teal's crystal "pulling" method fabricated the positive-negative junctions in silicon rods, and Shockley's transistor would not have been possible to invent without either one of these two in-house achievements in material sciences (Gertner, 2013).

Similarly, Holbrook et al. (2000) note that it was cross-functional coordination between R&D and manufacturing that led to Fairchild's two major breakthroughs: the planar process and integrated circuits. In contrast, fabless firms, which specialize on the design of integrated circuits while avoiding the high costs of building and operating manufacturing facilities, would arguably find it hard to come up with these types of innovations.

Artificial Intelligence (AI) research is an example that the difference between large corporate lab research from university and startup research. Since the beginning of this decade, large corporations such as Google, IBM, and Facebook have invested heavily in AI research. Hartmann and Hankel's (2019) recent study shows that the share of corporate publications in top AI journals such as the International Conference on Machine Learning (ICML) have tripled between 2004 and 2016. Firms have pioneered research in specialized fields such as deep neural networks (DNNs). Google has published landmark papers such as the "Cat Paper" (Le et al., 2011) and the "Google Translate

Paper" (Wu et al., 2016) that validated the effectiveness of new algorithms such as LSTM (Long-Short Term Memory) for image recognition and language translation respectively. While many scientists working at Google for these projects (such as Andrew Ng at Stanford or Geoffrey Hinton at Toronto) had joint appointments at universities, it is unlikely that either universities or VC-backed startups would have produced research output on par with Google for three reasons.¹⁵

Scale — In 2018, Google employed more than 1,700 AI researchers, and made a string of startup acquisitions specializing in the field, starting with Geoffrey Hinton's firm (DNN research) in 2013 and following with Demis Hassabis's Deep Mind in 2014. Large firms such as Google also collect and maintain proprietary datasets that dwarf the sizes of publicly available ones collected at universities. In the field of machine learning, larger datasets allow for the empirical validation of algorithms that are difficult to solve analytically. This implies that the cutting-edge empirical work in AI necessarily occurs in firms, where the data are available. Sun et al. (2017) show that Google uses the JFT-300M dataset which has more than 375 million labels for 300 million images (Stanford's Imagenet dataset, one of the largest datasets made publicly available by a university, contained around 1 million images) and empirically show that increases in data size correspond to significant performance improvements. This result was intuitively plausible but difficult to test at scale.

Multi-disciplinarity — Researching neural networks requires an interdisciplinary team. Domain specialists (e.g. linguists in the case of machine translation) define the problem to be solved and assess performance; statisticians design the algorithms, theorize on their error bounds and optimization routines; computer scientists search for efficiency gains in implementing the algorithms. Not surprisingly, the "Google translate" paper has 31 coauthors, many of them leading researchers in their respective fields (Wu et al., 2016). This seems to be a broader trend separating university research from industry research in this area: using data from Marx (2019), we examined the average number of coauthors in the five leading machine learning conferences in Hartmann and Henkel (2019) from 2011 to 2018 and found that research by large firms features on average one more co-author (4.3) than non-large firm papers (3.4). These firms make up 10 percent (2,168 out of 20,989) of

¹⁵Hinton (a co-laureate of the Turing prize in 2018 with Facebook's Yann LeCunn and McGill's Yoshua Bengio) was a pioneer of neural networks and supervised the execution of Alexnet, the first algorithm to bring error rate in the Imagenet competition down to under 25 percent in 2012.

¹⁶The five conferences are Knowledge Discovery and Data Mining (KDD), the Association for the Advancement of Artifical Intelligence (AAAI), the International Conference on Machine Learning (ICML), the International Joint

the papers published with fewer than eleven authors, but comprise 28 percent (22 out of 79) of the papers published with more than eleven authors. High-quality papers show the same difference in the size of teams. Among ML conference papers in the top decile by citations received, corporate publications involve 4.4 authors, while non-firm publications involve 3.6. This pattern holds for the top 1 percent of cited publications — firm publications (4.4) involve more coauthors than non-firm publications (3.6).

Complementary equipment — The collaboration between science and engineering is also an advantage at Google Brain that is hard to replicate in universities or VC-backed startups. To implement code written by Quoc Le (one of the leading scientists on the Google translate project), software engineers converted Le's code into Google's newly developing Tensor Flow language, while hardware engineers debugged Google's proprietary Tensor Processing Units (TPUs) that were custom-built by Google for inference tasks in neural networks.¹⁷ Google has continuously improved on these chips, with four generations of TPU chips being introduced in the span of two years. A few universities such as MIT (Eyeriss), Georgia Tech, ETH Zurich (Nullhop), and IIT Madras are conducting research on such "AI-accelerator" chips, but their products are yet to be fielded widely on the market.

A consequence of large corporate research being i) more general purpose ii) closely coupled with practical problems and iii) more multidiscplinary is that on average, corporate scientific research will be more useful to inventors than university research. If this is the case, then we should observe inventors of patents, for instance, devote more attention to them than to academic counterparts.

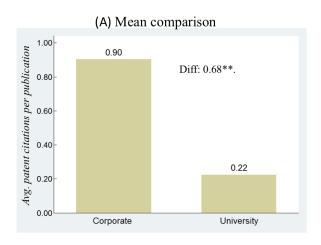
Anecdotal evidence suggests that neural network research published by Google brain has been implemented by follow-own research at firms. It is now standard practice among researchers to test their algorithm's performance against Alexnet or LSTM — both of which were refined at Google. We find that ML papers published by large firms are cited more often in patents than other ML papers: large firms published 12 percent of the papers in KDD, AAAI, ICML, IJCAI, and NIPS between 2011 and 2018, but accounted for 32 percent of the papers that are cited by patents.

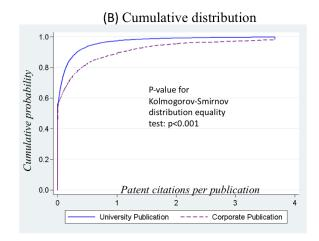
Bikard (2015) finds corporate publications to be 23 percent more likely to be cited than university

Conferences on Artifical Intelligence (IJCAI), and the Conference on Neural Information Processing Systems (NIPS). The "large firms" are Microsoft, Google, IBM, Yahoo, Toyota, Baidu, NEC Corporation, Facebook, Adobe, LinkedIn and rank as the top publishers in the field of AI in Hartmann and Henkel (2019)

¹⁷TPUs are custom Application Specific Integrated Circuits (ASIC) specifically designed for deep neural networks. The first TPUs were deployed in Google data centers in 2015, and performed up to 26 times faster than existing GPUs. https://cloud.google.com/blog/products/gcp/an-in-depth-look-at-googles-first-tensor-processing-unit-tpu

Figure 12: Patent Citation to University vs. Corporate Publications





Note: The sample includes publications from the top 100 U.S. universities and corporate publications of our sample firms that were published over the sample period (1980-2006) and covered in Web of Science "Science Citation Index" and "Conference Proceedings Citation Index-Science." Patent citations per publication is measured by total citations (internal and external) per publication by corporate and non-corporate patents granted between 1980 and 2014. Figure A presents mean comparison for university vs. corporate publications by patent citation received per publication. Figure B, plots the cumulative distribution of patent citations received per publication, by corporate and university publications. Number of patent citations per publication is presented with a proximity value in the 99th percentile of the sample. Analysis is from Arora et al. (2017)

publications one the same scientific discovery. We add wider correlational evidence in support of this prediction by comparing the likelihood of a U.S. utility patent issued between 1980 and 2006 citing a corporate scientific publication versus a university counterpart in its non-patent literature section. Using a linear probability model, we estimate that corporate publications are on average 11 percent more likely to be cited as a university publications. We control for the possibility that these results are driven by lower-quality universities, "applied" journals, or industry level differences in scientific quality, and find that the results hold. Panel (A) of figure 12 visualizes the citation likelihood differences between these two groups, while panel (B) shows that corporate publications first order stochastically dominate university publications in terms of the number of citations they receive from patents.

5.1.4 Large corporate labs may generate significant external benefits

Beside developing inventions that may not be created otherwise, large corporate labs have also generated significant external benefits. One well-known example is provided by Xerox PARC. Xerox PARC developed many fundamental inventions in PC hardware and software design, such as the modern personal computer with graphical user interface. However, it did not significantly benefit from these inventions, which were instead largely commercialized by other firms, most notably Apple

and Microsoft. While Xerox clearly failed to internalize fully the benefits from its immensely creative lab (especially when the industries affected were unrelated to Xerox's core business), it can hardly be questioned that the social benefits were large, with the combined market capitalization of Apple and Microsoft now exceeding 1.6 trillion dollars.

Another potentially important class of external benefits generated by corporate labs is spin-off activity. Klepper (2015) systematically documented the importance of spin-offs in the U.S. innovation ecosystem. He found that in many high-tech industries, including the early automobile industry, semiconductors and lasers, spin-offs were exceptional performers. Agrawal et al. (2014) also find a large innovation premium in regions where numerous small patenting entities coexist with at least one large patenting entity.

A surprising implication of this analysis is that the mismanagement of leading firms and their labs can sometimes be a blessing in disguise. The comparison between Fairchild and Texas Instruments is instructive. Texas Instruments was much better managed than Fairchild but also spawned far fewer spin-offs. Silicon Valley prospered as a technology hub, while the cluster of Dallas-Fort Worth semiconductor companies near Texas Instruments, albeit important, is much less economically significant. Arguably, spin-off driven growth encouraged diversity and innovation far more than the efforts of a well-run Fairchild could have. Similarly, attempts to centralize and direct innovation activity may backfire. This was the case for Xerox's spin-offs. As documented by Chesbrough (2002, 2003), the key problem there was not Xerox's initial equity position in the spin-offs, but Xerox's practices in managing the spin-offs, which discouraged experimentation by forcing Xerox researchers to look for applications close to Xerox's existing businesses. Again, the coexistence between islands of centralized control—the large corporate labs—and markets populated by a variety of start-ups and spin-offs, seems most conducive to fast experimentation and growth.

6 The policy environment

In this section, we briefly discuss some effects of public policy on the American innovation ecosystem.

6.1 Antitrust

As noted in sections 2.2.2 and 3.2, one factor that historically motivated many large firms to establish or expand their labs was antitrust pressure. In the early and mid-twentieth century, concerns about excessive concentration of economic and political power in the hands of dominant firms helped constrain the ability of large firms to grow through mergers and acquisitions. During this period, if large firms wanted to grow, they often had little choice but to invest in internal R&D.

Antitrust policy not only encouraged large firms to invest in internal R&D, but also occasionally promoted technology diffusion. A leading example is the 1956 consent decree against the Bell System, one of the most significant antitrust rulings in U.S. history (Watzinger et al., 2017). The decree forced Bell to license all its existing patents royalty-free to all American firms. Thus, in 1956, 7,820 patents (or 1.3 percent of all unexpired U.S. patents) became freely available. Most of these patents covered technologies that had been developed by Bell Labs, the research subsidiary of the Bell System.¹⁸

Compulsory licensing substantially increased follow-on innovation building on Bell patents. Using patent citations, Watzinger et al. (2017) estimate an average increase in follow-on innovation of 14 percent. This effect was highly heterogeneous. In the telecommunications sector, where Bell kept using exclusionary practices, there was no significant increase. However, outside of the telecommunications sector, follow-on innovation blossomed (a 21 percent increase). The increase in follow-on innovation was driven by young and small companies, and more than compensated Bell's reduced incentives to innovate. In an in-depth case study, Watzinger et al. demonstrate that the decree accelerated the diffusion of transistor technology, one of the most important technologies of the twentieth century.

This view that the consent decree was decisive for U.S. post-World War II innovation, particularly by spurring the creation of whole industries, is shared by many observers. As Gordon Moore, the cofounder of Intel, notes: "[o]ne of the most important developments for the commercial semiconductor industry (...) was the antitrust suit filed against [the Bell System] in 1949 (...) which allowed the merchant semiconductor industry "to really get started" in the United States (...) [T]here is a direct

 $^{^{18}}$ Moser and Voena (2012) also find that compulsory licensing spurs innovation. They examine compulsory licensing after World War I under the Trading with the Enemy Act to identify the effects of compulsory licensing on domestic (U.S.) invention. Their analysis of nearly 130,000 chemical inventions suggests that compulsory licensing increased domestic invention by 20 percent.

connection between the liberal licensing policies of Bell Labs and people such as Gordon Teal leaving Bell Labs to start Texas Instruments and William Shockley doing the same thing to start, with the support of Beckman Instruments, Shockley Semiconductor in Palo Alto. This (...) started the growth of Silicon Valley" (Wessner (2001, p.86) as quoted in Watzinger et al. (2017)).

Scholars such as Peter Grindley and David Teece concur: "[AT&T's licensing policy shaped by antitrust policy] remains one of the most unheralded contributions to economic development possibly far exceeding the Marshall plan in terms of wealth generation it established abroad and in the United States" (Grindley and Teece (1997) as quoted in Watzinger et al. (2017)).

Starting from the 1980s, antitrust pressures abated and growth through acquisitions returned to be a viable alternative to internal research. The incentives to invest in internal research correspondingly declined. However, as giants such as Google, Facebook and Amazon continue to grow and amass market power, political backlash and more intense antitrust scrutiny may return. Just like DuPont and Bell in the twentieth century, these new economy giants may view research and its military and/or geopolitical implications as an insurance policy against aggressive antitrust enforcement.

6.2 Bayh-Dole and university research

There are a slew of policy inducements to research, development and commercialization. Here, we focus on one that relates to commercialization of university research: the Bayh-Dole Act. Dubbed "[P]ossibly the most inspired piece of legislation to be enacted in America" by The Economist, the Act was enacted by Congress in 1980 with the goal of facilitating the commercialization of university science. The law eliminated U.S. Government claims to university-based innovation, giving U.S. universities the rights to inventions that were federally funded. While we remain agnostic on the extent of inspiration (or lack thereof) behind legislations enacted in America, it is unlikely that Bayh-Dole will be sufficient to fill the gap left by the withdrawal of corporations from research.

The evidence on whether altering the property rights associated with an invention encourages the commercialization of university science is mixed. For instance, despite U.S. university patenting rates being approximately five times larger in 1999 than in 1980, Mowery and Sampat (2004) find no evidence that Bayh-Dole caused a structural break in the preexisting trend. Using a larger

¹⁹https://www.economist.com/technology-quarterly/2002/12/12/innovations-golden-goose

dataset than previously available, Ouellette and Tutt (2019) reexamine the question of whether higher inventor royalty shares lead to greater patent-related activity. They do not find that increasing the inventor's share of patent licensing revenue in official royalty-sharing policies causes academics to patent more. They also examine moves between universities by the most active university patenters. Based on 130 lateral moves for which they could calculate the expected share at both the old and new institution at the time of the move, they reject the hypothesis that high-patenting academics tend to move to schools with a higher expected share.

In contrast, Hvide and Jones (2018) find that the allocation of property rights have an important effect on innovation. They examine the end of the "professor's privilege" in Norway. Upon implementing the reform, Norway effectively moved from an environment where university researchers had full ownership of their inventions (the "professor's privilege"), to a system where inventors, just like in the U.S. today, only hold a minority of the property rights (and the university holds the remainder). The reform had the opposite effect as intended. The shift in rights from researcher to university reduced both the quantity and the quality of inventions. It led to an approximately 50 percent drop in the rate of start-ups by university researchers. Patent rates fell by broadly similar magnitudes. University start-ups exhibited less growth and university patents received fewer citations after the reform, compared to controls. Overall, the reform, by reducing researchers' ownership stakes, appears to have discouraged university innovation.

Although Bayh-Dole may well have enhanced engagement in commercialization activity by university researchers, the effect appears to have been small. Further, the proposed mechanism relies heavily on startups and university spinoffs being responsible for developing university inventions, relying upon private investors or venture capital for support. In so doing, not only is the rate of technical advance affected, but also its direction.

6.3 Mission oriented agencies

Corporate labs play an important role in the U.S. innovation ecosystem because their research is directed toward solving specific practical problems. This focus on the potential applicability of research results, however, is not a unique feature of corporate labs.

Mazzucato (2018, p.804) defines mission-oriented policies "as systemic public policies that draw on frontier knowledge to attain specific goals." These goals are advanced by agencies such as the National Institutes of Health (NIH), the Defense Advanced Research Projects Agency (DARPA), and the Advanced Research Projects Agency-Energy (ARPA-E). Mission-oriented agencies have grown to dominate public funding of science in the U.S. (Mowery, 1997; Sampat, 2012). For instance, in 2008 the NIH alone was responsible for funding nearly 30 percent of all U.S. medical research.

Azoulay et al. (2019) discuss the distinguishing features of the "ARPA model" for research funding. First, it must be possible to organize the domain of research around a technology-related mission or a set of overarching goals. The mission of DARPA, for instance, is "to make pivotal investments in breakthrough technologies for national security." Azoulay et al. (2019, p.88) note that "the ARPA model is optimized for technical areas that reside in nascent S-curves — the technology exists, is relatively unexplored, and has great potential for improvement." ARPA-ble research is distinct from basic research because it is mission-oriented, and also different from pure applied research because its focus is not on incremental advances, but "transformational change." ARPA-funded projects may involve advancing the scientific frontier, but this is incidental to the main goal — to make significant technological advancements.

To achieve their goals, ARPA agencies collaborate with universities, government labs, and small and large firms in the innovation ecosystem. DARPA funding has been instrumental in supporting the growth of small technology firms, which were quick to recognize the importance of innovation for their viability and tended to be more responsive to small grants than larger defence contractors (Mazzucato, 2015). Military procurement more broadly played a key role in spurring spinoff and startup activity in many science-based industries, such as semiconductors and lasers. In the 1960s, DARPA even supported the creation of scientific and technological human capital by funding the establishment of new computer science departments in various U.S. universities, such as Carnegie Mellon. Also important, "DARPA officers engaged in business and technological brokering by linking university researchers to entrepreneurs interested in starting a new firm; connecting start-up firms with venture capitalists; finding a larger company to commercialize the technology; or assisting in procuring a government contract to support the commercialization process" (Mazzucato, 2015, p.77).

 $^{^{20} \}rm https://www.darpa.mil/about-us/mission$

Mazzucato concludes that, by taking advantage of this new ecosystem, "the government was able to play a leading role in mobilizing innovation among big and small firms, and in university and government laboratories" (Ibid., p.77).

Evaluating the impact of mission-oriented agencies and their funding on technological change is difficult. DARPA has been praised not just for the development of important military technologies (e.g., precision weapons, stealth technology), but also for having contributed to fundamental civilian innovations such as the Internet, automated voice recognition, language translation and Global Positioning System receivers. As argued earlier, the significant increase in federal funding for biomedical research through the NIH, from \$2.5 billion in 1980 to \$29 billion in 2015, also likely contributed to U.S. life science companies not withdrawing from scientific research, unlike firms in other sectors.²¹

In an environment where large firms are withdrawing from internal research, it is likely that the importance of mission-oriented agencies in supporting public and private research may grow even further. Mazzucato (2018) and Azoulay et al. (2019) provide valuable insights on how mission-oriented agencies should be staffed, organized and managed to produce maximum societal impact.

7 Conclusion

During the so-called Golden Age of American Capitalism, large corporate labs were important loci of research, and important sources of scientific and technical advances. At the start of the period, the university research sector was small (certainly compared to the current period) and uneven in quality. Over time, university research grew, bolstered by significant support from the federal government. This period also coincided with (and perhaps this was more than a coincidence) incumbent firms enjoying significant market power but restrained by aggressive anti-trust actions.

Despite the apparent successes, corporate research, and the large corporate labs in particular, fell out of favor with investors, and eventually, also with managers. The focus shifted to university research, and startups, often venture funded, that aimed to capitalize on the scientific and technical

²¹Azoulay et al. (2018) find that NIH funding spurs the development of private-sector patents: an additional \$10 million in NIH funding for a research area generates 2.7 additional private-sector patents. Fully half of the patents resulting from NIH funding are for disease applications distinct from the one that funded the initial research. Using estimates for the market value of patents taken from the literature they find that a \$10 million increase in NIH funding yields \$30.2 million in firm market value. Using mean present discounted value of lifetime sales for new drugs, they estimate that a \$10 million increase in funding would generate between \$23.4 and \$187.4 million in sales.

advances in university labs. Corporations turned to sourcing ideas and inventions from the outside, hoping to combine it with their downstream development and commercialization abilities.

These hopes have not been fully realized, at least not yet. Even as this division of innovative labor has progressed, so have the challenges it faces become more evident. University research is different from corporate research: it is less likely to be mission-driven. Its smaller scale and greater disciplinary focus mean that university research typically produces insights which then need further development and integration to produce commercializable inventions. This requirement of converting insight to product has proved more onerous and challenging than commonly appreciated.

It seems unlikely that corporate research will rediscover its glory days. The boost in employment of data scientists, machine learning experts, and even economists, in large firms would appear to prognosticate a different future. We disagree. For some time, quick wins from low-hanging fruit (such as optimizing auction or advertising formats) may cover up the problem, but the fundamental challenge of managing long-run research inside a for-profit corporation remains a formidable one. Put differently, although there are significant efficiency gains that companies have realized from hiring data scientists and economists, there are only a handful of cases of significantly new markets created from such efforts, and incumbent firms continue to rely on outside inventions to fuel their growth. In the longer run, therefore, university research will remain the principal source of new ideas for such inventions. And therefore the ongoing economic experiments of discovering efficient ways to translate scientific insights in universities into technical advances that eventually manifest in productivity growth will remain crucial to our future prosperity.

References

- Agrawal, A., Cockburn, I., Galasso, A., and Oettl, A. (2014). Why are some regions more innovative than others? The role of small firms in the presence of large labs. <u>Journal of Urban Economics</u>, 81:149–165.
- Arora, A., Belenzon, S., and Patacconi, A. (2018). The decline of science in corporate R&D. <u>Strategic</u> Management Journal, 39(1):3–32.
- Arora, A., Belenzon, S., and Sheer, L. (2017). Back to Basics: Why do Firms Invest in Research?
- Arora, A., Cohen, W. M., and Walsh, J. P. (2016). The acquisition and commercialization of invention in American manufacturing: Incidence and impact. Research Policy, 45(6):1113–1128.
- Arora, A., Fosfuri, A., and Gambardella, A. (2004). <u>Markets for technology: The economics of innovation and corporate strategy</u>. MIT press.
- Arora, A. and Gambardella, A. (1994). The changing technology of technological change: general and abstract knowledge and the division of innovative labour. Research policy, 23(5):523–532.
- Atkinson, R. C. and Blanpied, W. A. (2008). Research Universities: Core of the US science and technology system. Technology in Society, 30(1):30–48.
- Azoulay, P. (2002). Do pharmaceutical sales respond to scientific evidence? <u>Journal of Economics & Management Strategy</u>, 11(4):551–594.
- Azoulay, P., Fuchs, E., Goldstein, A. P., and Kearney, M. (2019). Funding breakthrough research: promises and challenges of the ARPA Model. Innovation Policy and the Economy, 19(1):69–96.
- Azoulay, P., Graff Zivin, J. S., Li, D., and Sampat, B. N. (2018). Public R&D investments and private-sector patenting: evidence from NIH funding rules. The Review of Economic Studies, 86(1):117–152.
- Bhaskarabhatla, A. and Hegde, D. (2014). An organizational perspective on patenting and open innovation. Organization Science, 25(6):1744–1763.
- Bikard, M. (2015). Peer-Based Knowledge Validation: A Hurdle to the Flow of Academic Science to Inventors. Available at SSRN, 2333413.
- Birr, K. (1979). Industrial research laboratories. The Sciences in the American Context (Washington, DC, 1979).
- Block, F. and Keller, M. R. (2009). Where do innovations come from? Transformations in the US economy, 19702006. Socio-Economic Review, 7(3):459–483.
- Bloom, N., Jones, C. I., Van Reenen, J., and Webb, M. (2017). Are ideas getting harder to find? Working Paper, National Bureau of Economic Research.
- Boroush, M. (2017). National Patterns of R&D Resources: 201415 Data Update. Technical Report NSF 17-311, National Science Foundation, Arlington, VA.
- Bromberg, J. L. (1991). The laser in America, 1950-1970. Cambridge, Mass.: MIT Press, c1991.
- Bruce, R. V. (1987). <u>The launching of modern American science</u>, 1846-1876. New York: Knopf: Distributed by Random House, 1987.
- Bush, V. (1945). Science: The endless frontier. <u>Transactions of the Kansas Academy of Science</u> (1903-), 48(3):231–264.
- Chesbrough, H. (2002). Graceful exits and missed opportunities: Xerox's management of its technology spin-off organizations. Business History Review, 76(4):803–837.
- Chesbrough, H. (2003). The governance and performance of Xeroxs technology spin-off companies. Research Policy, 32(3):403–421.
- Cohen, W. M., Nelson, R. R., and Walsh, J. P. (2002). Links and impacts: the influence of public research on industrial R&D. Management science, 48(1):1–23.
- Council, N. R. (1980). <u>Industrial research laboratories of the United States</u>, including consulting

- <u>research laboratories.</u> Washington, D.C.: National Research Council of the National Academy of Sciences.
- Council, N. R. (1998). <u>Industrial research laboratories of the United States, including consulting research laboratories.</u> Washington, D.C.: National Research Council of the National Academy of Sciences.
- Flamm, K. (1988). <u>Creating the computer: government, industry, and high technology</u>. Brookings Institution Press.
- Furman, J. L. and MacGarvie, M. (2009). Academic collaboration and organizational innovation: the development of research capabilities in the US pharmaceutical industry, 19271946. <u>Industrial</u> and Corporate Change, 18(5):929–961.
- Gambardella, A. (1995). Science and innovation: The US pharmaceutical industry during the 1980s. Cambridge University Press.
- Geiger, R. L. (1986). To advance knowledge: the growth of American research universities, 1900-1940. New York: Oxford University Press, 1986.
- Geiger, R. L. (1993). Research and relevant knowledge: American research universities since World War II. New York: Oxford University Press, 1993.
- Geiger, R. L. (2004). <u>Knowledge and money: research universities and the paradox of the marketplace</u>. Stanford, Calif.: Stanford University Press, 2004.
- Gertner, J. (2013). The idea factory: Bell Labs and the great age of American innovation. New York: Penguin Books, 2013.
- Gomory, R. E. (1985). Research in industry. <u>Proceedings of the American Philosophical Society</u>, 129(1):26–29.
- Gordon, R. J. (2016). The rise and fall of American growth: the U.S. standard of living since the Civil War. Princeton Economic History of the Western World. Princeton, [New Jersey]; Oxford, [England]: Princeton University Press, 2016.
- Graham, S. J., Marco, A. C., and Myers, A. F. (2018). Patent transactions in the marketplace: Lessons from the uspto patent assignment dataset. <u>Journal of Economics & Management Strategy</u>, 27(3):343–371.
- Grindley, P. C. and Teece, D. J. (1997). Managing intellectual capital: licensing and cross-licensing in semiconductors and electronics. California management review, 39(2):8–41.
- Guellec, D. and de La Potterie, B. V. P. (2007). The economics of the European patent system: IP policy for innovation and competition. Oxford University Press on Demand.
- Guenther, A., Kressel, H., and Krupke, W. (1991). Epiloge: The Laser Now and in the Future. In The Laser in America, 1950-1970, pages 228–248. MIT Press, Cambridge, Mass.
- Hartmann, P. and Henkel, J. (2019). The Rise of Corporate Science in AI.
- Hecht, J. (1992). <u>Laser Pioneers</u>. Academic Press Inc., San Diego, revised edition.
- Henderson, R., Jaffe, A. B., and Trajtenberg, M. (1998). Universities as a source of commercial technology: a detailed analysis of university patenting, 19651988. Review of Economics and statistics, 80(1):119–127.
- Hicks, D. (1995). Published papers, tacit competencies and corporate management of the public/private character of knowledge. Industrial and corporate change, 4(2):401–424.
- Hiltzik, M. A. and others (1999). <u>Dealers of lightning: Xerox PARC and the dawn of the computer age</u>. HarperCollins Publishers.
- Holbrook, D., Cohen, W. M., Hounshell, D. A., and Klepper, S. (2000). The nature, sources, and consequences of firm differences in the early history of the semiconductor industry. <u>Strategic Management Journal</u>, 21(1011):1017–1041.
- Hounshell, D. and Smith, J. K. J. (1988). <u>Science and corporate strategy: Du Pont R&D, 1902-1980</u>. Cambridge [Cambridgeshire]; New York: Cambridge University Press, 1988.

- Hounshell, D. A. (1988). The Making of the Synthetic Fiber Industry in the United States.
- Hvide, H. K. and Jones, B. F. (2018). University Innovation and the Professor's Privilege. <u>American</u> Economic Review, 108(7):1860–98.
- Jaffe, A. B. and Lerner, J. (2006). Innovation and its discontents. <u>Innovation policy and the economy</u>, 6:27–65.
- Kandel, E., Kosenko, K., Morck, R., and Yafeh, Y. (2018). The great pyramids of America: A revised history of US business groups, corporate ownership, and regulation, 19261950. <u>Strategic Management Journal</u>.
- Kapoor, R. (2013). Persistence of integration in the face of specialization: How firms navigated the winds of disintegration and shaped the architecture of the semiconductor industry. Organization Science, 24(4):1195–1213.
- Kevles (1979). Physics, Mathematics, and Chemistry Communities. In Oleson, A. and Voss, J., editors, <u>The Organization of knowledge in modern America</u>, 1860-1920, pages 139–172. Johns Hopkins University Press, Baltimore.
- Kevles, D. (1979). The physics, mathematics, and chemistry communities: A comparative analysis. In Oleson, A. and Voss, J., editors, <u>The Organization of Knowledge in Modern America, 1860-1920</u>, pages 139–172. Johns Hopkins University Press, Baltimore.
- Klepper, S. (2015). Experimental capitalism: the nanoeconomics of American high-tech industries. Princeton University Press.
- Kline, R. R. (1992). Steinmetz. Johns Hopkins University Press.
- Kuznets, S. (1971). <u>Nobel Prize Lecture: Modern Economic Growth: Findings and Reflections</u>. Nobelprize.org.
- Lamoreaux, N. R. and Sokoloff, K. L. (1999). Inventors, firms, and the market for technology in the late nineteenth and early twentieth centuries. In <u>Learning by doing in markets, firms, and countries</u>, pages 19–60. University of Chicago Press.
- Le, Q. V., Ranzato, M., Monga, R., Devin, M., Chen, K., Corrado, G. S., Dean, J., and Ng, A. Y. (2011). Building high-level features using large scale unsupervised learning. <u>arXiv:1112.6209 [cs]</u>. arXiv: 1112.6209.
- Lecuona Torras, R. (2017). Adjust the mirror: The pioneering role of firms that develop products and general purpose technologies in introducing architectural innovations.
- Lee, J. (2003). Innovation and strategic divergence: An empirical study of the US pharmaceutical industry from 1920 to 1960. Management Science, 49(2):143–159.
- Lerner, J. (2000). Assessing the contribution of venture capital. the RAND Journal of Economics, 31(4):674–692.
- Maclaurin, W. R. (1953). The sequence from invention to innovation and its relation to economic growth. The Quarterly Journal of Economics, pp, pages 97–111.
- Mahoney, T. (1959). The merchants of life: an account of the American pharmaceutical industry. Harper.
- Malerba, F. (1985). The semiconductor business: The economics of rapid growth and decline. Univ of Wisconsin Press.
- Markel, H. (2013). Patents, Profits, and the American People The Bayh-Dole Act of 1980. New England Journal of Medicine, 369(9):792–794.
- Marx, M. (2019). Patent Citations to Science. type: dataset.
- Mazzucato, M. (2015). The entrepreneurial state: debunking public vs. private sector myths. New York, NY: PublicAffairs, [2015].
- Mazzucato, M. (2018). Mission-oriented innovation policies: challenges and opportunities. <u>Industrial</u> and Corporate Change, 27(5):803–815.
- Merrill, S. A. (2018). Righting the Research Imbalance. Technical report, The Center for Innovation

- Policy at Duke Law.
- Moser, P. and Voena, A. (2012). Compulsory licensing: Evidence from the trading with the enemy act. American Economic Review, 102(1):396–427.
- Mowery, D. (1997). The Bush report after 50 years: blueprint or relic? <u>Science for the 21st</u> century. Washington, DC: American Enterprise Institute.
- Mowery, D. and Rosenberg, N. (1998). <u>Paths of innovation: technological change in 20th-century</u> America. Cambridge; New York: Cambridge University Press, 1998.
- Mowery, D. C. (2009). Plus ca change: Industrial R&D in the third industrial revolution. <u>Industrial</u> and corporate change, 18(1):1–50.
- Mowery, D. C. and Rosenberg, N. (1991). <u>Technology and the pursuit of economic growth</u>. Cambridge University Press.
- Mowery, D. C. and Rosenberg, N. (1993). The US national innovation system. In <u>National innovation</u> systems: A comparative analysis, pages 29–75. Oxford University Press.
- Mowery, D. C. and Rosenberg, N. (1999). <u>Paths of innovation: Technological change in 20th-century</u> America. Cambridge University Press.
- Mowery, D. C. and Sampat, B. N. (2004). The Bayh-Dole Act of 1980 and university industry technology transfer: a model for other OECD governments? The Journal of Technology Transfer, 30(1-2):115–127.
- Nelson, R. R. (1959). The simple economics of basic scientific research. <u>Journal of political economy</u>, 67(3):297–306.
- Odlyzko, A. (1995). The decline of unfettered research. <u>Unpublished, University of Minnesota, http://www.dtc.umn.edu/~odlyzko/doc/decline.txt.</u>
- Ouellette, L. and Tutt, A. (2019). How Do Patent Incentives Affect University Researchers?
- Pisano, G. P. (2006). <u>Science business: The promise, the reality, and the future of biotech</u>. Harvard Business Press.
- Pisano, G. P. (2010). The evolution of science-based business: innovating how we innovate. <u>Industrial</u> and corporate change, 19(2):465–482.
- Rao, A. and Scaruffi, P. (2013). A History of Silicon Valley: The Greatest Creation of Wealth in the History of the Planet, 1900-2013. Omniware group.
- Reich, L. S. (1985). The making of American industrial research: science and business at GE and Bell, 1876-1926. Cambridge University Press, Cambridge Cambridgeshire; New York.
- Robbins, C. A. (2009). Measuring payments for the supply and use of intellectual property. In International trade in services and intangibles in the era of globalization, pages 139–171. University of Chicago Press.
- Rosenberg, N. (1994). <u>Exploring the black box: Technology, economics, and history</u>. Cambridge University Press.
- Rowland, H. A. (1883). A plea for pure science. Science, 2(29):242-250.
- Sampat, B. N. (2012). Mission-oriented biomedical research at the NIH. Research Policy, 41(10):1729–1741.
- Schawlow, A. L. and Townes, C. H. (1958). Infrared and optical masers. <u>Physical Review</u>, 112(6):1940. Serrano, C. J. (2010). The dynamics of the transfer and renewal of patents. <u>The RAND Journal of Economics</u>, 41(4):686–708.
- Shils, E. (1979). The order of learning in the US: The Ascendancy of the University. In Oleson, A. and Voss, J., editors, <u>The Organization of knowledge in modern America</u>, 1860-1920, pages 19–50. Johns Hopkins University Press, Baltimore.
- Snyder, T. D. (1993). 120 years of American education: A statistical portrait. DIANE Publishing.
- Stokes, D. E. (2011). <u>Pasteur's quadrant: Basic science and technological innovation</u>. Brookings Institution Press.

- Sun, C., Shrivastava, A., Singh, S., and Gupta, A. (2017). Revisiting unreasonable effectiveness of data in deep learning era. In <u>Proceedings of the IEEE international conference on computer vision</u>, pages 843–852.
- Tether, B. S. (1998). Small and large firms: sources of unequal innovations? Research Policy, 27(7):725–745.
- Tilton, J. E. (1971). <u>International diffusion of technology</u>: The case of semiconductors, volume 4. Brookings Institution Press.
- Usselman, S. (1999). Patents, engineering professionals, and the pipelines of innovation: the internalization of technical discovery by nineteenth-century American railroads. In <u>Learning by doing</u> in markets, firms, and countries, pages 61–102. University of Chicago Press.
- Vagelos, P. R. and Galambos, L. (2004). <u>Medicine, science and Merck</u>. Cambridge University Press. Watzinger, M., Fackler, T. A., Nagler, M., and Schnitzer, M. (2017). How antitrust enforcement can spur innovation: Bell Labs and the 1956 Consent Decree.
- Weart, S. R. (1979). The physics business in America, 19191940: A statistical reconnaissance. <u>The</u> sciences in the American context: New perspectives, pages 295–358.
- Wessner, C. W. (2001). <u>Capitalizing on new needs and new opportunities</u>: <u>Government-industry partnerships in biotechnology and information technologies</u>. National Academy Press.
- Wise, G. (1985). Willis R. Whitney, General Electric, and the origins of US industrial research. Columbia University Press.
- Wu, Y., Schuster, M., Chen, Z., Le, Q. V., Norouzi, M., Macherey, W., Krikun, M., Cao, Y., Gao, Q., Macherey, K., and others (2016). Google's neural machine translation system: Bridging the gap between human and machine translation. arXiv preprint arXiv:1609.08144.